City of Pasadena Quarterly Investment Report

Quarter Ending 09/30/2020

Prepared by the Department of Finance Treasury Division

Quarterly Investment Report

- I. Pooled Investment Portfolio
- II. Capital Endowment Portfolio
- III. Power Reserve Portfolio
- IV. Miscellaneous Portfolios
- V. Investments Held by Trustees
- VI. PARS Section 115 Trust

I. Pooled Investment Portfolio



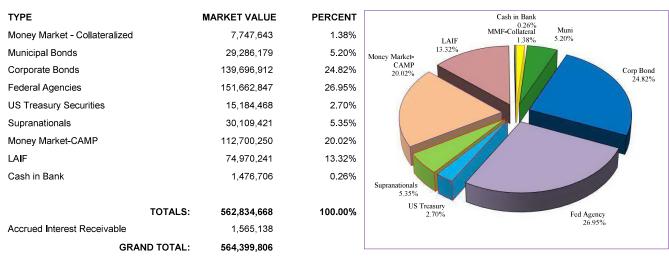
CITY OF PASADENA Treasurer's Pooled Investment Portfolio

Vicken Erganian **City Treasurer**

September 2020

PORTFOLIO COMPLIANCE

The Treasurer's investment portfolio is in compliance with the California Government Code Section 53601 and the City's Investment Policy approved by the City Council on July 22, 2019. The holdings in the investment pool are in compliance with the current investment policy statement. Further information on compliance issues can be obtained by calling the City of Pasadena Treasurer's Office. A complete copy of the monthly investment report on the investment portfolio including a detailed listing of each investment, is available by calling the Treasurer's office at (626)744-4422.



PORTFOLIO STRUCTURE AS OF 9/30/2020

		Percent of
Aging Interval	Par Value	Portfolio
0-30 Days	225,897,993	40.27%
31 days - 1 Year	47,520,000	8.47%
1 - 2 Years	43,057,000	7.68%
2 - 3 Years	50 320 000	8 97%

PORTFOLIO LIQUIDITY AS OF 9/30/2020

TOTAL:	560,993,993	100.00%
Over 5 Years	-	0.00%
4 - 5 Years	175,874,000	31.35%
3 - 4 Years	18,325,000	3.27%
2 - 3 Years	50,320,000	8.97%

Over

PORTFOLIO STATISTICS

	<u> </u>					
	Sep-20	Aug-20	Jul-20	Jun-20	May-20	Apr-20
Month-End Market Value	564,399,806	561,475,874	561,258,269	645,407,061	676,082,592	650,001,842
Modified Duration	1.85	1.77	2.21	2.36	2.32	2.37
Weighted Average Maturity	2.05	2.15	2.52	2.56	2.42	2.48
Current Book Yield to Maturity	1.244%	1.439%	1.510%	1.590%	1.640%	1.858%
Effective Yield - Year to Date	1.360%	1.380%	1.470%	2.030%	2.070%	2.100%
Interest Earned	636,442	682,990	777,185	836,533	945,546	991,583
Fiscal Year To Date Interest Earned	2,096,617	1,460,174	777,185	12,068,868	11,232,336	10,286,790
Fair Value Change Gain/(Loss)	(618,689)	(320,633)	403,717	411,408	600,507	2,252,242
Fiscal Year To Date change in fair value	(535,605.09)	83,084	403,717	4,254,560	3,843,152	3,242,644
Total Fiscal YTD Earnings	1,561,012	1,543,259	1,180,902	16,323,428	15,075,488	13,529,434

				Mor Portfo Portfolio [Sept	Monthly for Pool Portfolio Management Portfolio Details - Investments September 30, 2020	nt nents					Page 1
cusip	Investment #	t Issuer	Average Balance	Purchase Date	Par Value	Market Value	Book Value	Stated Rate Moody's		YTM Days to 365 Maturity	to Maturity ity Date
LAIF											
SYS864	864	Local Agency Investment Fund	nt Fund	I	74,970,240.86	74,970,240.86	74,970,240.86	0.840	0	0.840	-
	Ñ	Subtotal and Average	74,970,240.86		74,970,240 <u>-</u> 86	74,970,240.86	74,970,240.86		0	0.840	1
Money Market Fund-CAMP	nd-CAMP										
SYS13824	13824	California Asset Management Pr	ement Pr		112,700,250.33	112,700,250.33	112,700,250.33	0.250	0	0.253	1
	Ū	Subtotal and Average	114,936,917.00		112,700,250_33	112,700,250.33	112,700,250.33		0	0.253	-
Collateralized Money Market	ney Market										
SYS13067	13067	EAST WEST BANK			7,747,643.23	7,747,643.23	7,747,643.23	0.250	0	0.250	t
SYS13547	13526	OPUS BANK			0.00	00.0	00.0	2.320	2	2.320	4
SYS13546	13504	PACIFIC PREMIER BANK	١K		0.00	0.00	0.00	1.700	1	1.700	1
	ū	Subtotal and Average	868,976-56		7,747,643_23	7,747,643.23	7,747,643.23		0	0.250	-
Municipal Bonds											
696624CC7	13592	PALM DESERT CA REDEV AGY TABS	DEV AGY TABS	01/31/2017	1,000,000.00	1,000,000 <u>.</u> 00	1,000,000.00	2.250	AA 2	2.510	0 10/01/2020
691875CY2	13751	City of Oxnard		12/10/2019	665,000.00	668,418.10	665,000.00	1.994	AA 1	1.994 2	243 06/01/2021
794881BS0	13544	SALINAS CA ECON DEV REVENUE	V REVENUE	08/15/2016	665,000.00	664,827.10	663,815.95	1.750	AA 2	2.000 2	273 07/01/2021
238848CW3	13792	Davis Joint Unifiled School	00	03/16/2020	375,000.00	389,737.50	384,827.27	5.000	AA- 1		304 08/01/2021
54473ENQ3	13799	Los Angeles County CA Public W	Public W	04/02/2020	500,000.00	522,125.00	515,407.10	5.841			
513802CE6	13540	Lancaster CA Redev Agcy	Icy	08/01/2016	500,000.00	503,705.00	500,492.50	2.125			
76913CAW9	13809	RIVERSIDE CALIFORNIA POB	IA POB	05/06/2020	1,000,000.00	1,021,220.00	1,000,000.00	2.265			
13063BFS6 13063DAD0	13802 13605	STATE OF CALIFORNIA STATE OF CALLEODNIA CO DONDS		04/03/2020	6,000,000.00 2 500 000 00	6,340,260.00 2 572 350 00	6,285,718,60 2 500 000 00	6.650 2.267	Aa2 3	3.158 5 7.267 5	516 03/01/2022 547 04/01/2022
13003DAD0 446216HF3	13862	Huntington Beach CA Public Fin	ublic Fin	04/2//2017	500.000.00	2,972,330-00 500.415.00	500.000.00	2. JU/ 0.469			
378612AC9	13719	City of Glendora		09/05/2019	820,000.00	837,982.60	820,000.00	1.812			
502516QW0	13805	La Canada Unified School Distr	ool Distr	04/28/2020	500,000.00	509,200.00	500,000.00	1.550	Aa1 1	1.550 6	669 08/01/2022
839278JV1	13749	South Pasadena Unified School	I School	12/12/2019	230,000.00	248,446.00	242,844.62	5.000	Aa2 1		669 08/01/2022
923078CS6	13818	Ventura Cnty CA Public Fing Au	Fing Au	06/11/2020	750,000.00	754,890.00	750,000.00	0.848	Aa1 0		761 11/01/2022
76913CAX7	13810	RIVERSIDE CALIFORNIA POB	IA POB	05/06/2020	1,000,000.00	1,036,880.00	1,000,000.00	2.363			
502516QX8	13806	La Canada Unified School Distr	oo Distr	04/28/2020	500,000.00	514,535.00	500,000.00	1.650			
671205Y55	13821	Oak Grove CA Sch Dist		06/25/2020	500,000.00	505,110.00	500,000.00	1.078		`	
692020T34	13841	Oxnard School District		09/03/2020	500,000.00	500,555.00	500,000.00	0.692		-	
119144AV5	13738	Buena Park Community RDA	RDA	11/13/2019	1,240,000.00	1,287,033.20	1,240,000.00	2.033		`	
29634EEE8	13744	Escondido Lease Revenue Bonds	nue Bonds	11/26/2019	830,000.00	862,718.60	830,000.00	2.085		•	
13077DMJ8	13830	Califfornia State Univ Revenur	evenur	09/17/2020	2,000,000 <u>.</u> 00	2,000,820 <u>.</u> 00	2,000,000.00	0.475			1,126 11/01/2023
088006JM4	13710	Beverly Hills PFA		08/08/2019	1,000,000.00	1,050,050.00	1,000,000.00	2.125	AA+ 2	2.125 1,3	1,339 06/01/2024
										ā.	Portfolio PASD
Data Updated: SET_POOL: 11/20/2020 16:16		2020 16:16									AP
kun Date: 11/20/2020 - 15:15	01.0									ΡM	PM (PRF_PM2) 7.3.0

Report Ver 73.6.1

2

				Mo Portfo Portfolio Sep	Monthly for Pool Portfolio Management Portfolio Details - Investments September 30, 2020	nt nents					Page 2
CUSIP	Investment #	Issuer	Average Balance	Purchase Date	Par Value	Market Value	Book Value	Stated Rate Moody's	s'ybc	YTM Days to 365 Maturity	ys to Maturity turity Date
Municipal Bonds			5					5			
839278JX7	13748	South Pasadena Unified School	00	12/12/2019	325,000.00	376,168.00	359,627.75	5,000	Aa2	2.070	1,400 08/01/2024
13077DMK5	13829	Califfornia State Univ Revenur	ur	09/17/2020	2,000,000.00	2,001,120.00	2,000,000.00	0.685	Aa2	0.685	
446216HJ5	13861	Huntington Beach CA Public Fin	Fin	08/12/2020	300,000.00	300,387.00	300,000.00	0.943	AA	0.943	1,673 05/01/2025
91412HGE7	13827	UNIVERSITY OF CA REVENUE BONDS	NUE BONDS	07/16/2020	1,000,000.00	1,008,730.00	1,000,000.00	0.883			
757710TZ1 839278JY5	13840 13747	Redondo Beach Unified School South Pasadena Unified School	00 	08/06/2020 12/12/2019	500,000.00 675,000.00	501,675.00 806,820.75	500,000.00 756,792.43	0.824 5.000	Aa2 Aa2	0.824 2.311	1,765 08/01/2025 1,765 08/01/2025
	Subi	Subtotal and Average 2	26,658,390_89	I	28,375,000_00	29,286,178_85	28,814,526,22		l	1.959	828
Federal Agency Issues - Coupon	ssues - Coupon										
3134GVNP9	13913	FED HOME LOAN MORTAGE CORP	SE CORP	04/27/2020	5,000,000.00	5,001,621.45	5,000,000,00	0.750	Aaa	0.750	938 04/27/2023
3134GV3F3	13825	FED HOME LOAN MORTAGE CORP	SE CORP	06/30/2020	10,000,000_00	9,997,784.80	10,000,000.00	0.500	Ааа	0.500	1,002 06/30/2023
3134GV5N4	13826	FED HOME LOAN MORTAGE CORP	SE CORP	07/13/2020	5,000,000.00	5,000,518.45	5,000,000.00	0.500	Ааа	0.500	1,015 07/13/2023
3135G04C4	13808	FED NATIONAL MORTGAGE ASSN	E ASSN	04/29/2020	5,000,000.00	5,000,375.30	5,000,000.00	0.750	Aaa	0.750	1,306 04/29/2024
3130AHN66	13755	Federal Home Loan Bank		12/16/2019	10,000,000.00	9,938,789.70	10,000,000.00	1.940	Ааа	1.940	1,537 12/16/2024
3133ELQE7	13780	Federal Farm Credit Bank		03/03/2020	10,000,000.00	10,056,051.90	10,000,000.00	1.640	Aaa	1.640	1,614 03/03/2025
3130AJCN7	13783	Federal Home Loan Bank		03/11/2020	5,000,000.00	4,972,901.75	5,000,000.00	1.370	Aaa	1.370	1,622 03/11/2025
3133ELUT9	13794	Federal Farm Credit Bank		03/26/2020	5,000,000.00	5,007,108.85	5,000,000.00	1.300	Aaa	1.300	1,637 03/26/2025
3133ELWC4	13803	Federal Farm Credit Bank		04/09/2020	5,000,000.00	5,001,147.20	5,000,000.00	1.150	Aaa	1.150	1,651 04/09/2025
3134GVKQ0	13804	FED HOME LOAN MORTAGE CORP	SE CORP	04/17/2020	5,000,000.00	5,000,924.55	5,000,000.00	1.200	Aaa	1.200	
3135G03Q4	13807	FED NATIONAL MORTGAGE ASSN	E ASSN	04/23/2020	5,000,000.00	5,001,995.30	5,000,000.00	1.100	Aaa	1.100	1,665 04/23/2025
3130AJLA5	13811	Federal Home Loan Bank		05/19/2020	5,000,000.00	4,960,216.40	5,000,000.00	0.750	Ааа	0.750	-
3134GVVX3	13814	FED HOME LOAN MORTAGE CORP	SE CORP	05/28/2020	5,000,000.00	5,005,928.00	5,000,000.00	0.750	Aaa	0.750	-
3134GVB31	13816	FED HOME LOAN MORTAGE CORP	SE CORP	05/29/2020	5,000,000.00	5,003,868.45	5,000,000.00	0.750	Ааа	0.750	
3134GVB31	13817	FED HOME LOAN MORTAGE CORP	JE CORP	06/01/2020	5,000,000_00	5,003,868.45	5,000,000.00	0.750	Aaa	0.750	
3136G4WB5	13823	FED NATIONAL MORTGAGE ASSN	E ASSN	06/24/2020	10,000,000.00	10,004,248.60	10,000,000.00	0.800	Aaa	0.800	
3133ELK37	13820	Federal Farm Credit Bank		06/16/2020	5,000,000.00	5,006,597.10	5,000,000.00	0.780	Aaa	0.780	
3130AJPT0	13822	Federal Home Loan Bank		06/19/2020	6,790,000.00	6,735,513.92	6,788,719.08	0.760	Ааа	0.764	-
3136G4C43	13828	FED NATIONAL MORTGAGE ASSN	E ASSN	08/14/2020	5,000,000.00	4,988,417.40	5,000,000.00	0.650	Aaa	0.650	1,778 08/14/2025
3133EL4W1	13863	Federal Farm Credit Bank		09/10/2020	5,000,000.00	4,992,496.10	4,999,011.76	0.610	Ааа	0.614	1,789 08/25/2025
3133EMBH4	13864	Federal Farm Credit Bank		09/29/2020	20,000,000 <u>.</u> 00	19,981,870 <u>.</u> 80	20,000,000 00	0.530	Aaa	0.530	1,824 09/29/2025
3134GWN3	13870	FED HOME LOAN MORTAGE CORP	SE CORP	09/30/2020	10,000,000.00	9,995,360.20	10,000,000.00	0.600	Aaa	0.600	1,825 09/30/2025
	Sub	Subtotal and Average 14	141,288,012.44		151,790,000 <u>.</u> 00	151,657,604_67	151,787,730.84			0.899	1,600
Treasury Securities - Coupon	ies - Coupon										
9128282Z2	13625	US TREASURY		10/19/2017	2,500,000.00	2,501,457.50	2,499,929.89	1.625	Aaa	1.700	14 10/15/2020
912828YJ3	13759	US TREASURY		12/13/2019	10,000,000.00	10,135,940.00	9,980,305.84	1.500	Aaa	1.701	364 09/30/2021
Data Lindated: SET_POOL: 11/20/2020 16:16	- POOI - 11/20/20	120 16-16									Portfolio PASD

Data Updated: SET_POOL: 11/20/2020 16:16 Run Date: 11/20/2020 - 16:16

AP PM (PRF_PM2) 7.3.0

ო

Treasury Secu		Issuer	Balance	Date	Par Value	Market Value	Book Value	Rate Moody's	s'ybod	365 Maturity	irity Date
•	Treasury Securities - Coupon										
912828U65	13577	US TREASURY		12/02/2016	2,500,000.00	2,547,070.00	2,495,767.69	1.750	Aaa	1.903	425 11/30/2021
	Subt	Subtotal and Average 14,	14,975,001.89		15,000,000 <u>.</u> 00	15,184,467_50	14,976,003_42			1.735	316
Corporate Bonds - Coupon	ds - Coupon										
594918AH7	13657	Microsoft Corporation		07/16/2018	5,000,000_00	5,000,000_00	5,000,000.00	3.000	Aaa	2.705	0 10/01/2020
06051GFT1	13671	BANK OF AMERICA CORP		01/10/2019	3,000,000.00	3,003,268.62	2,999,078.03	2.625	A2	3.261	18 10/19/2020
097023BM6	13741	BOEING		11/05/2019	5,000,000.00	5,003,072.05	4,998,897.18	1.650	Baa2	1.928	29 10/30/2020
037833DJ6	13629	APPLE INC		11/13/2017	2,500,000.00	2,505,227.78	2,499,723.89	2.000	Aa1	2.098	43 11/13/2020
94988J5N3	13694	WELLS FARGO & COMPANY		04/25/2019	3,000,000.00	3,020,098.29	2,998,334.32	2.600	Aa2	2.797	106 01/15/2021
478160BS2	13655	Johnson & Johnson		07/05/2018	3,050,000.00	3,065,080.91	3,036,806.20	1.650	Aaa	2.733	151 03/01/2021
780082AE3	13687	ROYAL BANK OF CANADA		03/21/2019	2,500,000.00	2,523,903.50	2,494,831.43	2.300	Aaa	2.750	172 03/22/2021
64952WCE1	13533	NEW YORK LIFE GL		07/15/2016	3,000,000.00	3,028,184.25	3,005,786.98	2 <u>.</u> 000	Aaa	1.623	194 04/13/2021
90331HNP4	13681	US BANK NA CINCINNATI		02/08/2019	5,000,000.00	5,070,214.00	5,006,576.44	3.150	A1	2.900	207 04/26/2021
90331HNQ2	13689	US BANK NA CINCINNATI		03/28/2019	5,000,000.00	5,006,025.00	5,002,464.93	0.565	A1	1.709	207 04/26/2021
09247XAH4	13795	BllackRock INc		03/27/2020	5,765,000.00	5,913,656.12	5,827,008.31	4.250	Aa3	2.550	235 05/24/2021
949746SA0	13535	WELLS FARGO & COMPANY		07/25/2016	5,000,000.00	5,070,112.40	4,999,230.15	2.100	A2	2.120	298 07/26/2021
90520EAH4	13685	UNION BANK NA CORPORATE BOND	TE BOND	03/07/2019	5,000,000.00	5,192,949.60	4,999,877.72	3.150	A2	3.151	547 04/01/2022
17325FAY4	13708	CITIBANK NA		07/24/2019	5,000,000.00	5,071,626.95	5,023,478.84	2.844	Aa3	2.386	596 05/20/2022
89236TEA9	13615	TOYOTA CREDIT CORPORATION	TION	06/29/2017	5,000,000.00	4,969,772.15	5,000,000.00	0.468	A1	1.545	636 06/29/2022
438516BT2	13711	Honeywell International		08/08/2019	1,000,000 <u>.</u> 00	1,033,649_42	999,376.23	2.150	A2	2.185	676 08/08/2022
30231GBB7	13793	EXXON MOBIL CORPORATION	NC	03/18/2020	5,000,000_00	5,148,106.15	4,970,488.19	1.902	Aa1	2.227	684 08/16/2022
94988J6A0	13725	WELLS FARGO BANK		09/11/2019	5,000,000.00	5,070,714.00	5,000,000.00	2 <u>.</u> 082	Aa2	2.082	708 09/09/2022
94988J6A0	13735	WELLS FARGO BANK		10/28/2019	3,007,000.00	3,049,527.40	3,005,778.53	2.082	Aa2	2.103	708 09/09/2022
06747NQ72	13752	BARCLAYS BANK		11/27/2019	3,000,000.00	2,976,090.51	2,998,128.08	2.250	A1	2.280	782 11/22/2022
90520EAK7	13756	UNION BANK NA CORPORATE BOND	TE BOND	12/09/2019	2,000,000.00	2,066,051.34	2,000,000.00	2.100	A2	2.100	799 12/09/2022
90520EAK7	13760	UNION BANK NA CORPORATE BOND	TE BOND	12/16/2019	5,000,000.00	5,165,128.35	4,994,308.48	2.100	A2	2.154	799 12/09/2022
90520EAK7	13773	UNION BANK NA CORPORATE BOND	TE BOND	02/10/2020	5,000,000.00	5,165,128.35	5,025,016.49	2.100	A2	1.864	799 12/09/2022
037833BU3	13693	APPLE INC		04/24/2019	5,000,000.00	5,276,600.00	5,013,751.99	2.850	Aa1	2.728	875 02/23/2023
94988J5R4	13839	WELLS FARGO & COMPANY		11/15/2019	5,000,000.00	5,413,009.55	5,180,949.24	3.550	Aa2	2.228 1	1,047 08/14/2023
594918BX1	13692	Microsoft Corporation		04/24/2019	5,000,000.00	5,380,898.80	5,025,926.39	2.875	Aaa	2.703 1	,223 02/06/2024
459200JY8	13702	IBM CORPORATION		05/20/2019	5,000,000.00	5,415,944.80	4,994,760.54	3.000	A2	3.031 1	1,322 05/15/2024
68389XBS3	13836	Oracle Corp		11/14/2019	2,216,000.00	2,403,413.30	2,281,077.02	2.950	A3	2.413 1	I,506 11/15/2024
48128GM49	13745	JP MORGAN		11/27/2019	2,500,000.00	2,519,113.15	2,500,000.00	2.300	A2	2.386 1	,518 11/27/2024
48128GM49	13838	JP MORGAN		11/27/2019	5,000,000_00	5,038,226.30	5,000,000.00	2.300	A2	2.300 1	,518 11/27/2024
06048WH45	13776	BANK OF AMERICA CORP		02/20/2020	5,000,000_00	5,010,028.00	5,000,000.00	2.125	A2	2.247 1	1,593 02/10/2025
06048WH45	13779	BANK OF AMERICA CORP		02/24/2020	5,000,000.00	5,010,028.00	5,000,000.00	2.125	A2	2.247 1	1,593 02/10/2025

Data Updated: SET_POOL: 11/20/2020 16:16 Run Date: 11/20/2020 - 16:16

Portfolio PASD AP PM (PRF_PM2) 7.3.0 4

Page 3

Page 4

CUSIP	Investment #	t# Issuer	Average	Purchase	Dar Value	Market Value	Book Value	Stated	0,140	YTM Days to	Mat	urity
Corporate Bonds - Coupon	ls - Coupon		Balance	חמוב	5			Kate moouy s	s quo			Date
89236TGT6	13790	TOYOTA CREDIT CORPORATION	ORPORATION	03/16/2020	4,893,000.00	5,112,063.33	4,895,611.82	1.800	A1	1.787	A1 1.787 1,596 02/13/2025	2025
		Subtotal and Average	136,783,305-13	I	136,431,000-00	139,696,912.37	136,777,267.42			2.339	722	
Supranationals												
459058HQ9	13742	WORLD BANK		11/18/2019	5,000,000.00	5,010,223.70	5,000,000.00	2.160	Aaa	2.160	1,509 11/18/2024	2024
459058HQ9	13743	WORLD BANK		11/18/2019	5,000,000.00	5,010,223.70	5,000,000.00	2.160	Aaa	2.160	1,509 11/18/2024	2024
45905U5T7	13768	WORLD BANK		01/21/2020	5,000,000.00	5,021,505.35	5,000,000.00	2.050	Aaa	2.050	1,573 01/21/2025	2025
459058HV8	13770	WORLD BANK		01/28/2020	5,000,000.00	5,022,489.50	5,000,000.00	2.050	Aaa	2.050	1,580 01/28/2025	2025
459058HV8	13782	WORLD BANK		03/02/2020	10,000,000_00	10,044,979.00	10,035,266 14	2.050	Aaa	1.964	1,580 01/28/2025	2025
		Subtotal and Average	46,683,928_75	I	30,000,000_00	30,109,421_25	30,035,266-14			2.058 1,555	1,555	
		Total and Average	557,164,773_52		557,014,134_42	561,352,719_06	557,808,928.46			1.244	748	

Portfolio PASD AP PM (PRF_PM2) 7.3.0 Page 5

Monthly for Pool Portfolio Management Portfolio Details - Cash September 30, 2020

			Average	Purchase				Stated	YTM Davs to	s to
cusip	Investment #	lssuer	Balance	Date	Par Value	Market Value	Book Value	Book Value Rate Moody's 365 Maturity	365 Matu	urity
	A	Average Balance	00"0	Accrued Interest at Purchase	it Purchase	5,242.52	5,242.52			0
				Subtota		5,242.52	5,242.52			
	Total Cash a	Total Cash and Investments	557,164,773.52		557,014,134.42	561,357,961-58	557,814,170 <u>-</u> 98		1.244 748	748
					Cash	1,476,706.44				
					Accrued Interest	1,565,137.64				

564,399,805.66

Total

Data Updated: SET_POOL: 11/20/2020 16:16 Run Date: 11/20/2020 - 16:16

Portfolio PASD AP PM (PRF_PM2) 7.3.0 **COMPLIANCE REPORT**

<u>Pooled Investment Portfolio</u> As of 9/30/20

		Diversification			Credit Quality		Maturity
	Portfolio	State Gov't	Portfolio	Portfolio	Credit Quality	Portfolio	
	<u>% of total</u>	Code limits	compliance	<u>Credit Quality</u>	per Gov Code	compliance	Maturity
Collateralized Money Market	1.38%	100%	In compliance	102% Collateral	102% Collateral	In compliance	In compliance In compliance
Certificates of Deposit	0.00%	30%	In compliance	n/a	n/a	In compliance	n compliance In compliance
Municipal Bonds	5.20%	100%	_	In compliance Aaa/Aa3/Aa2/Aa1/A2/AA+/AA-/AAA	A or better	In compliance	In compliance In compliance
US Treasury Securities	2.70%	100%	In compliance	Aaa	AA+/Aaa	In compliance	In compliance In compliance
Corporate Bonds	24.82%	30%	In compliance*	Aaa/Aa1/Aa2/Aa3/A1/A2/A3/Baa2	A or better	In compliance	In compliance In compliance
Federal Agency Issues	26.95%	100%	In compliance	Aaa	AA+/Aaa	In compliance	In compliance In compliance
Supranationals	5.35%	30%	In compliance	Aaa	AA or better	In compliance	In compliance In compliance
Commercial Paper	%00'0	100%	In compliance	P-1 (Short-term)	P-1 (Short-term)	In compliance	In compliance In compliance
Money Market-CAMP	20.02%	100%	In compliance	n/a	n/a	In compliance	n compliance In compliance
Muni Variable Rate	0.00%	100%	In compliance	AA+	A or better	In compliance	In compliance In compliance
LAIF	13.32%	100%	In compliance	n/a	n/a	In compliance	n compliance In compliance
Cash	0.26%	100%	In compliance	Collateralized	Collateralized	In compliance	In compliance In compliance
	0,00.001						
Portfolio Value	564,399,805						

*On 1/30/2020, Moody's downgraded Boeing to Baa2 from A2. The recommended action is to hold the investment to maturity.

INVESTMENTS IN ISSUERS REPRESENTING OVER 5% OF THE POOL PORTFOLIO

	September 30, 2020	
	Market Value	% of Total
FHLB	26,607,851.80	4.71%
FHLMC	50,010,082.68	8.86%
FNMA	24,998,369.93	4,43%
FFCB	50,046,542.78	8.87%
World Bank	30,109,421.25	5.33%
Total Fed Agencies/Supranationals	181,772,268.44	32.21%
OTHER PORTFOLIO INVESTMENTS	382,627,537.22	67.79%
Total Investments	564,399,805.66 *	100.00%

		ML 1-3 Index	Pooled
		Corp/Gov	Portfolio
2003	Annual	2.717	2.931
2004	Annual	1.226	2.090
2005	Annual	1.746	2.073
2006	Annual	4.195	4.474
2007	Annual	6.706	5.736
2008	Annual	4.649	3.474
2009	Annual	3.784	3.398
2010	Annual	2.322	1.806
2011	Annual	1.540	1.490
2012	Annual	1.467	1.788
2013	1st quarter	0.220	0.320
	2nd quarter	-0.140	-0.340
	3rd quarter	0.420	0.270
	4th quarter	<u>0.196</u>	0.167
		0.696	0.417
2014	1st quarter	0.246	0.434
	2nd quarter	0.240	0.503
	3rd quarter	0.028	0.074
	4th quarter	<u>0.133</u> 0.777	<u>0.310</u> 1.321
		0.111	1.921
2015	1st quarter	0.594	0.628
	2nd quarter	0.143	0.141
	3rd quarter	0.284	0.431
	4th quarter	<u>-0.350</u>	<u>-0.113</u>
		0.671	1.087
2016	1st quarter	0.982	0.713
	2nd quarter	0.660	0.350
	3rd quarter	0.027	0.170
	4th quarter	<u>-0.385</u>	-0.520
		1.284	0.713
2017	1st quarter	0.393	0.440
2017	2nd guarter	0.303	0.419
	•		
	3rd quarter	0.342	0.380
	4th quarter	<u>-0.182</u> 0.856	<u>-0.059</u> 1.180
		0.000	
2018	1st quarter	-0.185	-0.097
	2nd quarter	0.291	0.269
	3rd quarter	0.354	0.431
	4th quarter	<u>1.166</u>	<u>1.038</u>
		1.626	1.641
2019	1st quarter	1.219	0.963
	2nd quarter	1.480	1.054
	3rd quarter	0.700	0.593
	4th quarter	0.606	0.590
	,	4.005	3.200
2020	1st quarter	1.590	0.495
		1.215	0.962
	2nd quarter 3rd quarter	0.274	0.962
	·		
Effective	e Yield ortfolio effective yield	<u>Fiscal YTD</u> 1.36%	
	asurer's LAIF yield	0.84%	
	ASULCES LAIF VIEW	U.04%	

										Ļ	Fiscal Year Tota	ear Total	Ť
Investment Type	June 2012	e June 2 2013	June 2014	b June 1 2015	June 2016	June 2017	June 2018	June 2019	June 2020	1st Qtr 2021	2nd Qtr 2021	3rd Qtr 2021	4th Qtr 2021
Money Market	0	0.01 0.0				00.00	00.0	00.00	00.00	00.00			
Money Market Collateralized	12.48					3.97	3.54	1.59	11.73	1.38			
Municipal Bonds	12.66					5.80	5.78	4.33	4.72	5.20			
Corporate Bonds - Coupon	27	27.70 25.9				17.12	15.47	20.78	22.50	24.82			
Agency CMOs/Mortgage Backed	0	0.00 00.00	00.00	00.00	00.00	00.0	00.0	00.0	00.0	00.00			
Federal Agency Issues - Coupon	30.73					55.86	60.37	54.14	34.00	26.95			
Repurchase Agreements	0	0.00 0.0				00.0	00.0	00.0	00.00	00.00			
L.A.I.F.	13.32					9.07	6.47	7.29	11.66	13.32			
Cash	2	2.58 2.7				0.44	0.43	0.45	0.34	0.26			
Treasury Securities	0					2.99	3.26	3.71	2.37	2.70			
Treasury STRIP Bonds	ō	0.00 0.0				00.0	00.0	00.0	00.00	00.0			
Supranationals	ō					3.76	4.49	5.89	8.24	5.35			
Bank Notes	ō					00.0	00.0	00.0	00.00	00.0			
Federal Agency Discount	ō					00.0	00.0	00.0	00.00	00.00			
Commerical Paper - Disc (Amortizing)	ō					0.99	00.0	0.82	00.00	00.00			
Asset Backed Securities	ō					00.0	00.0	0.00	00.00	00.00			
Mutual Funds	ō					00.0	00.0	00.00	00.00	00.00			
Certificates of Deposit	Ö					00.0	0.19	1.00	00.00	00.00			
Money Market-CAMP	ō					0.00	00.0	00.0	3.89	20.02			
Muni Variable Rate	ö	0.00 0.0				00.0	00.0	00.0	0.54	0.00			
	Total 100.00	00 100.00	0 100.00	0 100.00	0 100.00	100.00	100.00	100.00	100.00	100.00	0.00	0.00	00.00

CITY POOLED PORTFOLIO Portfolio Management Distribution of Investments By Type - Historic (By Market Values) In %

10

II. Capital Endowment Portfolio



CITY OF PASADENA Capital Endowment Portfolio

Vicken Erganian **City Treasurer**

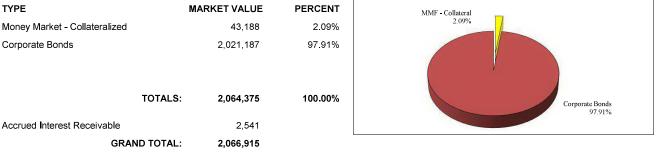
September 2020

PORTFOLIO COMPLIANCE

PORTFOLIO STRUCTURE AS OF 9/30/2020

The Treasurer's investment portfolio is in compliance with the California Government Code Section 53601 and the City's Investment Policy approved by the City Council on July 22, 2019. The holdings in the investment pool are in compliance with the current investment policy statement. Further information on compliance issues can be obtained by calling the City of Pasadena Treasurer's Office. A complete copy of the monthly investment report on the investment portfolio including a detailed listing of each investment, is available by calling the Treasurer's office at (626)744-4422.

TYPE MARKET VALUE PERCENT MMF - Collateral 2.09% Money Market - Collateralized 43,188 2.09% Corporate Bonds 2,021,187 97.91% TOTALS: 2,064,375 100.00% Corporate Bonds 97.91% Accrued Interest Receivable 2,541



PORT	<u>=OLIO LIQUIE</u>	DITY AS OF 9/30)/2020
		Percent of	
Aging Interval	Par Value	Portfolio	
0-30 Days	43,183	2.12%	
31 days - 1 Year	-	0.00%	
1 - 2 Years	-	0.00%	
2 - 3 Years	1,993,000	97.88%	
3 - 4 Years	-	0.00%	
4 - 5 Years	-	0.00%	
Over 5 Years	-	0.00%	
TOTAL:	2,036,183	100.00%	

PORTFOLIO STATISTICS

				2		
	Sep-20	Aug-20	Jul-20	Jun-20	May-20	Apr-20
Month-End Mkt Value	2,066,915	2,066,911	2,065,343	2,049,248	2,038,843	2,008,941
Modified Duration	1.86	1.94	2.02	2.18	2.26	2.33
Weighted Average Maturity	1.90	2.00	2.08	2.25	2.33	2.41
Current Book Yield to Maturity	2.06%	2.082%	2.111%	2.110%	2.114%	2.114%
Effective Yield - Year to Date	2.060%	2.040%	2.110%	2.230%	2.240%	2.250%
Interest Earned	3,467.20	3,463	3,611	3,580	3,498	3,591
Fiscal Year To Date Interest Earned	10,541	7,074	3,611	25,532	21,951	18,453
Fair Value Change Gain/(Loss)	(3,229)	(1,548)	811	6,822	26,434	(24,151)
Fiscal Year To Date change in fair value	(3,966.67)	(737)	811	40,279	33,457	7,023
Total Fiscal YTD earnings	6,575	6,337	4,422	65,811	55,409	25,476

	Bool
۲T nt ents	Market Value
CAPITAL ENDOWMENT Portfolio Management Portfolio Details - Investments September 30, 2020	Par Value
CAPITA Portfoli Portfolio D Septe	Purchase Date
	Average Balance

CUSIP	Investment #	ent # Issuer	Average Balance	Purchase Date	Par Value	Market Value	Book Value	Stated Rate Moody's	dy's	YTM Days to 365 Maturity	s to Maturity rrity Date
Collateralized Money Market	oney Marke	-									
SYS13057	13057	EAST WEST BANK			43, 188.33	43,188.33	43,188.33	0.250		0.250	-
		Subtotal and Average	43,188.33		43,188.33	43,188.33	43,188.33			0.250	-
Corporate Bonds - Coupon	s - Coupon										
94988J6A0	13736	WELLS FARGO BANK		10/28/2019	1,993,000.00	2,021,186.60	1,992,190.43	2.082	Aa2 2.103		708 09/09/2022
		Subtotal and Average	1,992,173.61		1,993,000.00	2,021,186.60	1,992,190.43			2.103	708
		Total and Average	2,035,361.94		2,036,188.33 Accrued Interest	2,064,374.93 2,540.52	2,035,378.76			2.064	693
					Total	2,066,915.45					

Data Updated: FUNDSNAP: 11/20/2020 16:41 Run Date: 11/20/2020 - 16:42

Portfolio PASD AP PM (PRF_PM2) 7.3.0

Page 1

Report Ver. 7.3.6.1

COMPLIANCE REPORT

Capital Endowment Portfolio As of 9/30/20

		Diversification			Credit Quality		Maturity
	Portfolio		Portfolio	Portfolio	Credit Quality	Portfolio	
Collateralized Money Market	<u>% of total</u> 2.09%	<u>Code limits</u> 100%	<u>compliance</u> In compliance	<u>Credit Quality</u> 102% Collateral	<u>per Gov Code</u> 102% Collateral	<u>compliance</u> In compliance	<u>Maturity</u> In compliance
Corporate Bond	<u>97.91%</u>	30%		Aa2	A or better	In compliance	In compliance
	100.00%						

Portfolio Value 2,066,915

**Compliance is measured based on the City's total investments which include the Pooled portfolio as well as the Power Reserve Fund.

INVESTMENTS IN ISSUERS REPRESENTING OVER 5% OF THE CAPITAL ENDOWMENT PORTFOLIO

	September 30, 2020	
	Market Value	% of Total
Wells Fargo Bank	2,021,186.60	97.79%
FHLB	ı	%00.0
FHLMC	ı	%00.0
FNMA	ı	%00.0
Total	2,021,186.60	%00'0
OTHER PORTFOLIO INVESTMENTS	45,728.85	2.21%
Total Investments	2,066,915.45 *	100.00%

In %										•		Fiscal Year Total	ar Total	Ť
		June	June	June	June	June	June	June	June	June	1st Qtr	2nd Qtr	3rd Qtr	4th Qtr
Investment Type		2012	2013	2014	2015	2016	2017	2018	2019	2020	2021	2021	2021	2021
Money Market - Collateralized	Ì	100.00	100.00	100.00	100.00	100.00	1.80	0.75	0.03	1.10	2.09			
Federal Agency Issues - Coupon		00.0		00.0	00.0	00.0	00.0	00.0	00.0	00.0	00.00			
Corporate Bonds - Coupon		00.00		00.0	00.0	00.0	00.0	99.25	99.97	98.90	97.91			
Municipal Bonds		00.0	00.0	00.0	00.0	00.0	00.0	00.0	00.0	00.0	00.0			
L.A.I.F.		00.0		00.0	00.0	00.0	00.0	00.0	00.0	00.0	00.00			
Certificate of Deposit		00.00		00.00	00.0	00.0	00.0	00.0	0.00	00.0	00.00			
Federal Agency Discount		00.00		00.00	00.0	00.0	00.0	00.0	00.00	00.0	00.00			
Treasury Securities		00.00		00.00	00.0	00.0	00.0	00.0	00.00	00.0	00.00			
Agency CMOs/Mortgage Backed		0.00		00.0	00.0	00.0	00.0	00.0	00.00	00.0	00.00			
Commerical Paper - Disc (Amortizing)		00.0		00.0	00.0	00.0	98.20	00.0	00.0	00.0	00.00			
Asset Backed Securities		00.0		00.0	00.0	00.0	00.0	00.0	00.0	00.0	00.00			
Mutual Funds		00.0	00.0	00'0	00.0	00.0	00'0	00.0	00.00	00'0	00.00			
	Total	100.00 100.00	100.00	100.00	100.00	100.00	100.00	100.00	100.00	100.00	100.00	00.00	00.00	0.00

CAPITAL ENDOWMENT Portfolio Management Distribution of Investments By Type - Historic (By Market Values) In %

III. Power Reserve Portfolio



CITY OF PASADENA Power Reserve Portfolio

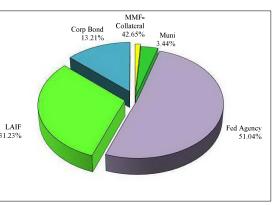
August 2020

PORTFOLIO COMPLIANCE

The Treasurer's investment portfolio is in compliance with the California Government Code Section 53601 and the City's Investment Policy approved by the City Council on July 22, 2019. The holdings in the investment pool are in compliance with the current investment policy statement. Further information on compliance issues can be obtained by calling the City of Pasadena Treasurer's Office. A complete copy of the monthly investment report on the investment portfolio including a detailed listing of each investment, is available by calling the Treasurer's office at (626)744-4422.

PORTFOLIO STRUCTURE AS OF 9/30/2020

TYPE		MARKET VALUE	PERCENT	
Money Market - Collateraliz	ed	660,183	1.09%	
Municipal Bonds		2,091,360	3.44%	
Federal Agencies		31,051,007	51.04%	
L.A.I.F.		19,000,597	31.23%	
Corporate Bonds		8,037,842	13.21%	
				LAI 31.239
	TOTALS:	60,840,988	100.00%	
Accrued Interest Receivable	9	345,651		
	GRAND TOTAL:	61,186,640		



PORTFOLIO LIQUIDITY AS OF 9/30/2020

		Percent of
Aging Interval	Par Value	Portfolio
0 - 30 days	24,662,537	40.66%
31 days - 1 Year	3,000,000	4.95%
1 - 2 Years	-	0.00%
2 - 3 Years	-	0.00%
3 - 4 Years	-	0.00%
4 - 5 Years	-	0.00%
Over 5 Years	33,000,000	54.40%
TOTAL:	60,662,537	100.00%

	<u> </u>	PORTFOLIO	STATISTIC	<u>S</u>		
	Sep-20	Aug-20	Jul-20	Jun-20	May-20	Apr-20
Month-End Market Value	61,186,640	61,195,196	61,243,292	60,861,257	60,711,416	60,659,411
Modified Duration	3.94	4.00	4.77	4.88	5.07	1.86
Weighted Average Maturity	5.21	5.26	5.33	5.46	5.65	2.04
Current Book Yield to Maturity	1.681%	1.879%	1.883%	1.532%	1.785%	1.271%
Effective Yield - Year to Date	1.650%	1.630%	1.770%	1.790%	1.800%	1.790%
Interest Earned	85,717	86,147	90,764	87,746	90,950	82,984
Fiscal Year To Date Interest Earned	262,627.83	176,911.11	90,764	1,063,603	975,857	884,907
Fair Value Change Gain/(Loss)	(75,832)	(18,502)	(11,847)	62,117	(38,099)	(19,021)
Fiscal Year To Date change in fair value	(106,180)	(30,349)	(11,847)	605,700	543,583	581,682
Total Fiscal YTD Earnings	156,447.61	146,562.40	78,918	1,669,303	1,519,440	1,466,589

				POWER Portfol Portfolio E Septu	POWER RESERVE FUND Portfolio Management Portfolio Details - Investments September 30, 2020	ID ints						Page 1
CUSIP	Investment #	nt # Issuer	Average Balance	Purchase Date	Par Value	Market Value	Book Value	Stated Rate Moody's	s'ybc	YTM Days to 365 Maturity	lys to turity	Maturity Date
LAIF												
SYS6184	6184	Local Agency Investment Fund Subtotal and Average 19.0	t Fund 19.000.597.37		19,000,597.37 19.000.597.37	19,000,597.37 19.000,597.37	19,000,597.37 19.000.597.37	0.840		0.840 0.840	- -	
Collateralized Money Market	ey Market											
SYS13066	13066	EAST WEST BANK			660,182.89	660,182.89	660,182.89	0.250		0.250	-	
		Subtotal and Average	660,182.89		660,182.89	660,182.89	660,182.89			0.250	-	
Municipal Bonds												
54465AGS5	13553	LA County Redevelopment TABs	int TABs	08/25/2016	2,000,000.00	2,091,360.00	1,980,791.01	2.375	Aa2	2.560	2,161 09/01/2026	/01/2026
		Subtotal and Average	1,980,660.25		2,000,000.00	2,091,360.00	1,980,791.01			2.560	2,161	
Federal Agency Issues - Coupon	ues - Cou	bou										
3133ELLF9	13774	Federal Farm Credit Bank	Ŧ	02/07/2020	11,000,000.00	11,066,560.56	10,998,989.50	2.220	Ааа	2.221	2,681 02/03/2028	/03/2028
3133ELVJ0	13797	Federal Farm Credit Bank	¥	04/08/2020	5,000,000.00	5,025,353.00	5,000,000.00	2.000	Aaa	2.000		04/08/2030
3130AJCX5 3130AJEA3	13784 13788	Federal Home Loan Bank Federal Home Loan Bank	× ×	04/02/2020 04/08/2020	10,000,000.00 5,000,000.00	10,000,536.70 4,958,556.25	10,000,000.00 5,000,000.00	2.070 1.850	Aaa Aaa	2.070 1.850	4,201 04 4,207 04	04/02/2032 04/08/2032
		Subtotal and Average	30,998,983.95	I	31,000,000.00	31,051,006.51	30,998,989.50	I		2.077	3,546	
Corporate Bonds - Coupon	Coupon											
06051GFT1 594918BP8	13798 13541	BANK OF AMERICA CORP Microsoft Corporation	кр	04/02/2020 08/08/2016	5,000,000.00 3.000.000.00	5,005,447_70 3.032.393_82	5,000,740.10 2.999.462.75	2.625 1.550	A2 Aaa	2.324 1.572	18 10 311 08	18 10/19/2020 11 08/08/2021
		Subtotal and Average	8,000,773.67		8,000,000.00	8,037,841.52	8,000,202.85			2.042	128	
		Total and Average	60,641,198.13		60,660,780.26 Accrued Interest Total	60,840,988.29 345,651.44 61,186,639.73	60,640,763.62			1.681	1,900	

Data Updated: FUNDSNAP: 11/20/2020 16:29 Run Date: 11/20/2020 - 16:29

Report Ver 7361

AP PM (PRF_PM2) 7.3.0

Portfolio PASD

17

COMPLIANCE REPORT

Power Reserve Portfolio As of 9/30/20

AS 01 3/30/20							
		Diversification			Credit Quality		Maturity
	Portfolio	State Gov't	Portfolio	Portfolio	Credit Quality	Portfolio	
	% of total	Code limits	compliance	Credit Quality	per Gov Code	compliance	Maturity
Collateralized Money Market	1.09%	100%	In compliance	102% Collateral	102% Collateral	In compliance	In compliance
Municipal Bonds	3.44%	100%	In compliance	Aa2	A or better	In compliance	In compliance
Corporate Bonds	13.21%	30%	In compliance	Aaa/Aa2	A or better	In compliance	In compliance
Federal Agency Issues	51.03%	100%	In compliance	Aaa	AA+/Aaa	In compliance	In compliance
LAIF	<u>31.23%</u>	100%	In compliance	n/a	n/a	In compliance	In compliance
	100.00%						

Portfolio Value 61,186,639

INVESTMENTS IN ISSUERS REPRESENTING OVER 5% OF THE POWER RESERVE PORTFOLIO

	September 30, 2020	
	<u>Market Value</u>	% of Total
FNMA	·	0.00%
FHLB	14,959,092.95	24.45%
FFCB	16,091,913.56	26.30%
Total Fed Agencies	31,051,006.51	50.75%
OTHER PORTFOLIO INVESTMENTS	30,135,633.22	49.25%
Total Investments	61,186,639.73 *	100.00%

note: * Includes Accrued Interest Receivable

		MI Inday	Device
		ML Index	Power
2003	Annual	<u>Corp/Gov</u> 4.214	Reserve 3.940
2004	Annual	2.740	3.430
2005	Annual	0.980	2.615
2006	Annual	4.184	4.540
2007	Annual	7.656	6.960
2008	Annual	4.610	3.683
2009	Annual	3.784	3.714
2010	Annual	1.113	1.206
2011	Annual	1.555	2.547
2012	Annual	1.467	3.027
2013	1st quarter	0.400	0.340
2010		-1.580	
	2nd quarter		-1.400
	3rd quarter 4th quarter	0.970 0.067	0.420 0.456
	4in quarter	-0.143	-0.184
2014	1st quarter	0.698	1.089
	2nd quarter	1.190	0.800
	3rd quarter	-0.192	0.249
	4th quarter	0.750	0.550
	· · · · · · · · · · · · · · · · · · ·	2.446	2.688
2015	1st guarter	1.550	0.910
	2nd quarter	-0.178	0.039
	3rd quarter	0.995	0.884
	4th quarter	<u>-0.793</u>	<u>-0.469</u>
		1.574	1.364
2016	1st quarter	2.420	1.197
	2nd quarter	1.390	0.560
	3rd quarter	0.080	0.190
	4th quarter	<u>-1.840</u> 2.050	<u>-2.340</u> -0.393
		2.000	-0.000
2017	1st quarter	0.773	0.830
	2nd quarter	0.873	0.803
	3rd quarter	0.567	0.515
	4th quarter	<u>-0.398</u>	<u>0.071</u>
		1.815	2.219
2018	1st quarter	-0.890	-0.702
	2nd quarter	0.013	0.284
	3rd quarter	0.188	0.048
	4th quarter	<u>1.812</u> 1.123	<u>1.987</u> 1.617
2040	1st quarter	0.045	1 629
2019	2nd quarter	2.245 2.530	1.538 1.704
	3rd quarter	2.530	0.877
	4th guarter	0.430	<u>0.460</u>
	in quitor	<u>6.401</u>	4.579
**2020	1st quarter	1.594	0.95
	2nd guarter	1.215	0.625
	3rd quarter	0.274	0.249
Effective	Yield	Fiscal YTD	
	erve effective yield	1.87%	
	surer's LAIF yield	0.84%	
	rage Treasury yield	0.14%	

POWER RESERVE FUND Portfolio Management Distribution of Investments By Type - Historic (By Market Values) In %	<u>.0</u>								•		Fiscal Year Total	ır Total	Ť
	June 2012	June 2013	June 2014	June 2015	June 2016	June 2017	June 2018	June 2019	June 2020	1st Qtr 2021	2nd Qtr 2021	3rd Qtr 2021	4th Qtr 2021
Money Market - Collateralized	31.95	0.12	0.14	11.53	7.43	0.02	4.34	2.58	32.06	1.09			
	8.44	18.04	18.91	10.83	7.24	7.00	6.92	6.02	3.43	3.44			
Federal Agency Issues - Coupon	50.12	-	70.83	66.34	77.86	79.82	82.96	85.12	51.22	51.03			
	0.25		0.25	0.24	0.24	0.24	0.24	0.26	00.0	31.23			
	9.24		9.87	11.06	7.23	12.92	5.54	6.02	13.29	13.21			
	0.00		00.0	00.00	00 [.] 0	00.0	00.0	00.0	00.0	00.0			
	00.0		00.0	00.00	00 [.] 0	00.0	00.0	00.0	00.0	00.0			
	0.00		00.0	00.00	00.0	00.0	00.0	00.0	00.00	00.00			
Agency CMOs/Mortgage Backed	0.00		00.0	00.00	00.0	00.00	00.0	00.0	00.0	00.0			
Commerical Paper - Disc (Amortizing)	0.00		00.0	00.0	00 [.] 0	00.00	00 [.] 0	00.0	00.0	00.00			
	00.00	00.0	00.0	00.0	00 [.] 0	00.0	00.0	00.0	00.0	00.0			
	00.0		00'0	0.00	00'0	00'0	00'0	00.00	00.0	00.00			
Т	Total 100.00	100.00 100.00 100.00	100.00	100.00	100.00	100.00	100.00	100.00	100.00	100.00	0.00	00.0	00.00

IV. Miscellaneous Portfolios

Miscellaneous Funds September 30, 2020

Fund	Coupon	Yield	Maturity	Face Value	Cost Per Book	Market Value
<u>City of Pasadena-Housing Succesor Agency</u> Money Mkt Collateralized (East West Bank)	0.250%	0.250%	10/1/2020	\$2,255,057.94	\$2,255,057.94	\$2,255,057.94
LAIF Weighted Average Maturity = 1 day	0.840%	0.840%	10/1/2020	<u>\$1.46</u> <u>\$2.255.059.40</u>	<u>\$1.46</u> <u>\$2,255,059.40</u>	<u>\$1.46</u> \$2.255.059.40
2002 Electric Revenue Reserve Fund Money Mkt Collateralized (East West Bank)	0.250%	0.250%	10/1/2020	\$36,186,46	\$36,186.46	\$36,186.46
FFCB 3133EMBH4 Weighted Average Maturity = 5.02	0.530%	0.530%	9/29/2025	<u>\$4,000,000.00</u> <u>\$4,036,186.46</u>	<u>\$4,000,000,00</u> <u>\$4,036,186,46</u>	<u>\$3.996.374.16</u> <u>\$4.032.560.62</u>
<u>Annandale Assessment District</u> Municipal Bonds-Annandale Assessment Weighted Average Maturity = 20.21	6.000%	6.000%	9/2/2040	<u>\$970,685.00</u>	<u>\$970,685.00</u>	<u>\$970,685.00</u>
<u>2010A Water Revenue Project Fund</u> LAIF Weighted Average Maturity = 1 day	0.840%	0.840%	10/1/2020	<u>\$734.17</u> <u>\$734.17</u>	<u>\$734.17</u> <u>\$734.17</u>	<u>\$734.17</u> <u>\$734.17</u>

			Septem	September 30, 2020		
Fund	Coupon	Yield	Maturity	Face Value	Cost Per Book	Market Value
<u>2010B Water Revenue Project Fund</u> LAIF Weighted Average Maturity = 1 day	0.840%	0.840%	10/1/2020	<u>\$1,590.06</u> <u>\$1,590.06</u>	<u>\$1.590.06</u> <u>\$1.590.06</u>	<u>\$1,590.06</u> \$1.590.06
2012A Electric Parity Reserve Fund Money Mkt Collateralized (East West Bank) FFCB 3133EMBH4 Weighted Average Maturity = 5.04	0.250%	0.250% 0.530%	10/1/2020 9/29/2025	\$4,114.60 <u>\$690,000.00</u> <u>\$694,114.60</u>	\$4,114.60 <u>\$690.000.00</u> <u>\$694.114.60</u>	\$4,114.60 <u>\$689.374.54</u> <u>\$693.489.14</u>
2013A Electric Parity Reserve Fund Money Mkt Collateralized (East West Bank) FFCB 3133ELC28 Weighted Average Maturity = 4.66	0.250%	0.250% 0.730%	10/1/2020 5/27/2025	\$93,327.64 <u>\$8.000,000.00</u> <u>\$8.093,327.64</u>	\$93,327.64 <u>\$8,000.000.00</u> <u>\$8,093.327.64</u>	\$93,327.64 <u>\$8,009,108.48</u> <u>\$8,102,436.12</u>
2013A Electric Project Money Mkt Collateralized (East West Bank) LAIF Weighted Average Maturity = 1 day	0.250% 0.840%	0.250% 0.840%	10/1/2020 10/1/2020	\$1,009.89 <u>\$8,067.58</u> <u>\$9,077.47</u>	\$1,009.89 <u>\$8.067.58</u> <u>\$9.077.47</u>	\$1,009.89 <u>\$8.067.58</u> <u>\$9.077.47</u>

23

			Ceptern			
Fund	Coupon	Yield	Maturity	Face Value	Cost Per Book	Market Value
<u>2016A Electric Revenue Refunding Project</u> Money Mkt Collateralized (East West Bank) Weighted Average Maturity = 1 day	0.250%	0.250%	10/1/2020	<u>\$8.720.56</u> <u>\$8.720.56</u>	<u>\$8.720.56</u> <u>\$8.720.56</u>	<u>\$8.720.56</u> <u>\$8.720.56</u>
<u>2016A Electric Revenue Refunding Reserve</u> Money Mkt Collateralized (East West Bank)	0.250%	0.250%	10/1/2020	\$9,147.49	\$9,147.49	\$9,147.49
FFCB 3133EMBH4 Weighted Average Maturity = 5.05	0.530%	0.530%	9/29/2025	<u>\$2,680,000.00</u> <u>\$2,689,147.49</u>	<u>\$2,680,000.00</u> <u>\$2,689,147.49</u>	<u>\$2,677,570,69</u> <u>\$2,686,718,18</u>
<i>Erontier</i> Money Mkt Collateralized (East West Bank) Weighted Average Maturity = 1 day	0.250%	0.250%	10/1/2020	<u>\$100.232.45</u> <u>\$100.232.45</u>	<u>\$100.232.45</u> <u>\$100.232.45</u>	<u>\$100.232.45</u> <u>\$100.232.45</u>

\$18,861,303.17

\$18,858,875.30

\$18,858,875.30

GRAND TOTAL:

Miscellaneous Funds September 30, 2020

Page 3

V. Investments Held by Trustees

For Period Ending 9/30/2020

Trustee/Officer Maturity Date	Issue Name Investment	\$ Amount Shares/Par Value	Cost	Market Value	Maturity Date	% Yld
BNY James Dickson	2020AB POB Bonds POB COI-2020B Account #220413 BlackRock Treasury Turst Dollars 63 Cusip: X9USDBTRD	ı	ı		10/01/20	0.02%
(213)630-6204 Lena Chan	POB Bond Fund-2020B Account #220414 Goldman Fincl Sq Govt Instl 455 CUSIP:X9USDGLDS	34,946.07	34,946.07	34,946,07	10/01/20	0.03%
(213) 630-6253				I	10/01/20	0.03%
	POB Bond Fund-2020A Account #769990 Goldman Fincl Sq Govt Inst! 465 CUSIP:X9USDGLDS	54,500.69	54,500.69	54,500,69	10/01/20	0.03%
	Total	89,446.76	89,446.76	89,446.76		
BNY Lamos Disteon	2019A Electric Revenue Bonds Electric COI-2019A Account #10620 Coddmon Eind Son Condinated Act Contractors DS	26 987 F7	36 987 67	36 987 67	00/10/01	20 U3%
(213)630-6204 Lena Chan	Electric Bond Fund-2019A Acc orden 12000000000000000000000000000000000000	5.85	5.85	5.85	10/01/20	0.03%
(213) 630-6253		36,293.42	36,293.42	36,293.42		
Deutsche Bank	Equipment Lease Escrow-PARCS JPMC-City of Pasadena-Muni Lease Esc					
(212)-250-6633		924.025.50	924.025.50	924.025.50	071001	200
US Bank	Pasadena Public Financing Authority					
lise vlacn (213) 615-6051	Interest Fund-Series 2016A Account #249682000 Fidelity Govt Protfolio CI Cusp:316775108	16.86	16.86	16,86	10/01/20	0.01%
Adriana iwarsnali (213) 615–6033	Costs of Issuance- Series 2018A Account #246882002 Fidelity Govt Protrolio CJ Cusp: 316175108		,		10/01/20	0.01%
	Fidelity Govt Profiles 2018b Account #248882100 Fidelity Govt Proffolio CI Cusp:316175108	4.10	4.10	4.10	10/01/20	0.01%
	Frincipar Fund-Series 2010B Account #240002101 Fidelity Govt Portfolio CL Cusp:316175108 Coorts Af Instrummer Society 30408	577.28	577.28	577.28	10/01/20	0.01%
	costs of issuance-peries zo to procount #240002 for Fidelity Govt Obl Fd CI D 316175108 Total	598.24	598.24	598.24	10/01/20	0.01%

Schedule of Funds Held by Trustee CITY OF PASADENA For Period Ending 9/30/2020

N N		
ž		
r Perioa Enaing 9/30/2020		
g		
p		
ĕ		
ይ		
L		

Trustee/Officer Maturity Date	Issue Name Investment	\$ Amount Shares/Par Value	Cost	Market Value	Maturity Date	»Р/
BNY James Dickson	2017A Water Revenue Bonds Debt Service-2017A Account #948165 Goldman Find Sq Govt Inst 465 CUSIPS Coldman Find Sq Govt Inst 465 CUSIPS	18.27	18.27	18.27	10/01/20	0.03%
(213)030-6204 Lena Chan (213) 630-6253	reserve Fund-2017A Account #945.29 International Bank for Reconstruction &Dev Cusip.459058HL0 Goldman Fincl Sq Govt Instl 465 CUSIP:X9USDGLDS Total	1,193,833.54 1,193,851.81	- 1,193,833.54 1,193,851.81	1,193,833.54 1,193,851.81	11/06/24 10/01/20	2.25% 0.03%
US Bank lise Vlach (213) 615-6051	Pasadena Public Financing Authority Interest Fund- Series 2016A Account #264433000 Fidelity Govt Protfolio CI Cusp.316175108 Insurance & Condemnation Fund-Series 2016A Account	546,625.00	546,625.00	546,625.00	10/01/20	0.01%
Adriana Marshall (213) 615-6033	#264433002 Fidelity Covt Obl Fd CI D 316175108 Cost of Issuance- Series 2016A Account #264433003	0.19	0.19	0.19	10/01/20	0.01%
	First American Govt Obl Fd CI D 31846V401 Total	546,625,19	546,625,19	546,625.19	10/01/20	%00'0
BNY James Dickson (213)630-6204 Lena Chan (213)630-6253	Pasadena 2015A COPS Bond COPS Base Rental-2015A Account #336964 Cash Balance Goldman Find Sq Govt Instl 465 CUSIP:X9USDGLDS Total	- 4.52 4.52	 4.52	- 4.52 4.52	10/01/20	0.03%
BNY James Dickson (213)630-6204 Lena Chan	Pasadena Tax Pension 2015AB Bond Bond Fund-2015A POB Account #479226 Goldman Find Sq Govt Instit 465 CUSIP:X9USDGLDS Cash Balance	569. 4 2 -	569.42 -	569.42	10/01/20 10/01/20	0.03% 0.00%
(213) 630-6253	Bond Fund-2015A POB Account #479231 Goldman Fincl Sq Govt Instl 465 CUSIP:X9USDGLDS Cash Balance Total	41.60 - 611.02	41.60 - 611.02	41.60 - 611.02	10/01/20 10/01/20	0.03%
BNY James Dickson (213)630-6204 Lena Chan (213) 630-6253	Pasadena Water Revenue 2010AB 2010 A Parity Reserve Account #286245 Goldman Find Sq Govt Instl 465 CUSIP:X9USDGLDS Federal Home Loan Bank CUSIP:3130AHN66 Cash	18,746.45 1,600,000.00	18,746.45 1,600,000.00	18,746.45 1,590,208.00	10/01/20 12/16/24 10/01/20	0.03% 1.94% 0.00%
	2010 B Debt Service Account #286247 Goldman Finci Sq Govt Insti 465 CUSIP:X9USDGLDS	4.20	4.20	4.20	10/01/20	0.03%

For Period Ending 9/30/2020

Trustee/Officer Maturity Date	Issue Name Investment	\$ Amount Shares/Par Value	Cost	Market Value	Maturity Date	% VId
	2010 B Partity Reserve Account #286248 Goldman Fincl Sq Govt Instl 465 CUSIP:X9USDGLDS Federal Home Loan Bank CUSIP:3130AHN66 Cash	3,538,62 300,000,00	3,538.62 300,000.00	3,538,62 298,164,00 -	10/01/20 12/16/24 10/01/20	0 03% 1 94% 0 00%
	2010 A Debt Service Fund Account #286295 Goldman Fincl Sq Govt Instl 465 CUSIP:X9USDGLDS Total	34.69 1,922,323.96	34.69 1,922,323.96	34.69 1,910,695.96	10/01/20	0.03%
US Bank Ilse Vlach (213) 615-6051 Adriana Marshall	2010 Rose Bowl Pasadena PFA Lease Revenue Bonds Interest Fund (S631591) Fidelity InstI Mm Fds Government I CUSIP:316175108 Cash	233,720.76	233,720.76 -	233,720.76 -	10/01/20 10/01/20	0.01% 0.00%
(213) 013-01/1	Frincipal Fund (5631592) Fidelity Instant & Government I CUSIP:316175108 Donal Decord (5631609)	341.85	341.85	341,85	10/01/20	0.01%
	Ederal Farm Credit Bank Funds CUSIP: 3133ELMK7 Fidelity Instit Mm Fds Government I CUSIP:316175108 Cash	15,500,000.00 70,785.96 -	15,500,000.00 70,785.96 -	15,632,370.00 70,785.96 -	02/12/35 10/01/20 10/01/20	2.69% 0.01% 0.00%
	Total	15,804,848.57	15,804,848.57	15,937,218.57		
Wells Fargo Bank Tracy Mason (213) 253-7536 Mevelyn Hill	PPFA (Paseo Colorado Parking Facilities) 2008 Bond Fund Account #23200100 Well Fargo Advantage Government Money Market Service Cash	14,68 4. 71	14,684.71	14,684.71 -	10/01/20 10/01/20	0.01% 0.00%
(z to) zoo-roz4 Tracy,Mason@wellsfargo.com	reserve ruin Account #2.500101 FHLMC Cusip: 3134GUS68 Well Fargo Advantage Government Money Market Service Cost of Issuance Fund Account #23200103	2,000,000_00	2,000,000_00	2,000,000.00	01/13/23 10/01/20	1 75% 0.01%
	Well Fargo Advantage Government Money Market Service Total	2,014,684.71	2,014,684.71	2,014,684.71	10/01/20	0.00%
BNY James Dickson (213)630-6204 Lena Chan (213) 630-6253	Pasadena 2006,2008,2015 COP Reserves Reserve Account #281635 Federal Home Loan Banks CUSIP:3130AHN66 Goldman Fincl Sq Govt Instil 465 CUSIP:X9USDGLDS Cash	4,900,000.00 59,999.81	4,900,000.00 59,999.81	4,870,012.00 59,999.81 -	12/16/24 10/01/20 10/01/20	1.94% 0.03% 0.00%
			10-000'000'L	10-10,000 +		
BNY James Dickson (213)630–6204 Lena Chan	Pasadena 2008AB COPS, 15A Parity Reserve Reserve Fund #281207 Federal Farm Credit Banks CUSIP:3135LWC4 Goldman Fincl Sq Govt InstI 465 CUSIP:X9USDGLDS Cash Balance	1,230,000.00 96,742.28	1,230,000.00 96,742.28	1,230,282.90 96,742.28 -	04/09/25 10/01/20	1.51% 0.03%
(213) 630-6253	Total	1,326,742.28	1,326,742.28	1,327,025.18		

For Period Ending 9/30/2020

1

рі ХІ	0 U3%	0.00%	0.03%	0.00% 0.03%			0 00% 0 03% 0 00%	2.07% 0.03%	0.03% 0.00%	%00'0	0.03%		0.03%	0.03%	0.03%	0.03%	0.03%
Maturity Date	10/01/20		10/01/20	03/31/21 10/01/20			02/01/23 10/01/20	06/29/40 10/01/20	10/01/20	10/01/20	10/01/20		10/01/20	10/01/20	10/01/20	10/01/20	10/01/20
Market Value	248 415 42		4.28	1.00 0.36	248,421,06		1.00 164,369.33 -	10,522,440.00 272,748.31	3.48 -	- 10,959,562.12	ı	'	258,576.62	258,576.62	31.00	86,388.79	- 86,419.79
Cost	248 415 42		4.28	1.00 0.36	248,421.06		1.00 164,369.33 -	10,800,000.00 272,748.31	3.48 -	11,237,122.12	ı		258,576.62	258,576.62	31.00	86,388.79	- 86,419.79
\$ Amount Shares/Par Value	248 415 42		4.28	1.00 0.36	248,421,06		1.00 164,369.33 -	10,800,000.00 272,748.31	3 . 48 -	11,237,122.12			258,576.62	258,576.62	31.00	86,388.79	86,419.79
Issue Name Investment	Pasadena 2008A COPS Base Rental Fund #281732 Galdman Find Sci Gowi heit 455 CLISIP-XGLISDGLIDS		Goldman Fincl Sq Govt InstI 465 CUSIP:X9USDGLDS Letter of Credit #281734	Bank of America CUS: S86494570 Goldman Fincl Sq Govt Instl 465 CUSIP:X9USDGLDS	Total	Pasadena Conf Ctr 2006AB Base Rent 2006A #281715 AMBAC Insurance Po#25713BE for \$27,139,972.15	DTD 9/7/06 Due 2/1/23 Cus: S86692630 Goldman Fincl Sq Govt Instl 465 CUSIP:X9USDGLDS Cash Balance	Reserve Fund #281722 Federal Home Loan Banks CUSIP:3130AJRH4 Goldman Find G govt Instl 465 CUSIP:X9USDGLDS	reducts Fully #2017 20 Goldman Find Sq Govt Inst! 465 CUSIP:X9USDGLDS Cash Balance	Prepayment #281735 Goldman Fincl Sq Govt Instl 465 CUSIP:X9USDGLDS Total	Pasadena PFA 2006 Villa Parke/Fair Oaks/Lake Wash Revenue Fund #280703 Goldman Fincl Sq Govt Instl 465 CUSIP:X9USDGLDS	Total	2006 Refunding Fair Oaks TABS Reserve Fund #281116 Goldman Find Sq Govt Inst! 465 CUSIP:X9USDGLDS Scient Fund #281118			Reserve Fund #281124 Goldman Final Sq Govt Inst! 465 CUSIP:X9USDGLDS Snecial Fund #281126	<u> </u>
Trustee/Officer Maturity Date	BNY James Dickson (213)630-6204	Lena Chan (213) 630-6253				BNY James Dickson (213)630-6204	Lena Chan (213) 630–6253				BNY James Dickson (213)630-6204 I ena Chan	(213) 630-6253	BNY James Dickson (213)630-6204	(213) 630-6253	BNY James Dickson (213)630-6204	Lena Cnan (213) 630-6253	

For Period Ending 9/30/2020

Trustee/Officer Maturity Date	Issue Name Investment	Φ* W	\$ Amount Shares/Par Value	Cost	Market Value	Maturity Date	рі ХІd
BNY James Dickson (213)630–6204 I ena Chan	2006 Villa/Parke TABS Reserve Fund #281132 Goldman Fincl Sq Govt Inst! 465 CUSIP:X9USDGLDS Special Fund #281134		9,272.36	9,272.36	9,272.36	10/01/20	0.03%
(213) 630-6253	Goldman Find Sq Govt Inst 465 CUSIP:X9USDGLDS Total		3.02 9,275.38	3.02 9,275.38	3.02 9,275.38	10/01/20	0.03%
BNY James Dickson (213)630-6204 Lena Chan (213) 630-6253	Parity Reserve Account #281651 Federal Farm Credit Banks CUSIP: 3133ELWC4 Goldman Fincl Sq Govt Instl 465 CUSIP:X9USDGLDS Cash		3,000,000,00 11,591.30	3,000,000.00 11,591.30	3,000,690.00 11,591.30	04/09/25 10/01/20 10/01/20	1.15% 0.03% 0.00%
	Total		3,011,591.30	3,011,591.30	3,012,281.30		
BNY James Dickson (213)630-6204 Lena Chan (213) 630-6253	COPS Parity Reserve Fund(2006A, and 2008ABC COP) Certificate Reserve #281143 Federal Farm Credit Bank CUSIP: 3133ELWC4 Goldman Find Sq Govt InstI 465 CUSIP:X9USDGLDS Cash		2,000,000.00 38,006.01	2,000,000.00 38,006.01	2,000,460.00 38,006.01 -	04/09/25 10/01/20 10/01/20	1 15% 0 03% 0 00%
(In aggegrate with 2006A, and 2008ABC COP reserve)	Total Funds		2,038,006.01	2,038,006.01	2,038,466.01		
SCPPA Atif Haji Datoo (213) 367-4668 Johnathan De l ia (213) 367-3073	SCPPA Investments SCPPA Project Stabilization Fund Fidelity Inst MMKT GOVT 57CUSIP:X9USDFIN Federal Farm Credit Bank CUSIP: 3133ELA95 US Treasury Bill CUSIP: 912796TJ8 MUFG BK LTD NY BRH Dis Cusip 62479LL94		842,757,96 1,800,000.00 2,500,000.00 2,000,000.00	842,757.96 1,800,000.00 2,499,620.84 1,999,588.89	842,757,96 1,799,622,00 2,499,550,00 1,999,733,33	10/01/20 11/26/21 12/10/20 11/56/2020	0.01% 0.19% 0.07% 0.10%
	Total		7,142,757,96	7,141,967.69	7,141,663.29		
	TOTAL FUND BALANCE	ъ	52,852,226.03 \$	52,851,435.76 \$	52,665,758,26		

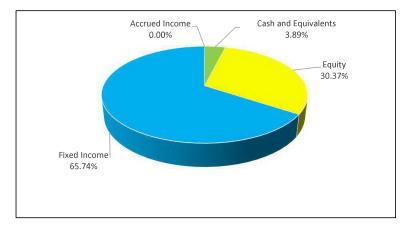
VI. PARS Section 115 Trust

City of Pasadena PARS Section 115 Trust For the Month Ended September 30, 2020 Pension Account 6746056200

		Market Value	Book Value
Beginning Balance		12,208,139.11	11,435,060.92
Activity			
Contributions Disbursements		-	-
	otal –	<u> </u>	<u>-</u>
Net Investment Income			
Dividends		21,631.62	21,631.62
Interest		23.43	23.43
Other Income		(4.20)	(4.00)
Change in Accrued Income		(4.36)	(4.36)
Total Investment Inc	ome	21,650.69	21,650.69
Net Change in Unrealized Gain/Loss		(142,017.75)	-
Realized Gain/Loss	_	4,911.43	4,911.43
Total Market Value Adjustr	nent	(137,106.32)	4,911.43
Trust Fees		(2,650.22)	(2,650.22)
PARS Fee (Net of Depository Earnings) Unreconciled Difference		(2,385.04)	(2,385.04)
	otal –	(5,035.26)	(5,035.26)
			44 450 507 70
Ending Balance	_	12,087,648.22	11,456,587.78
		1 Year	Inception To Date
Investment Return (Inception-To-Date as of 9/30/2020)		7.08%	6.24%
Benchmark Return (PARS Moderately Conservative)		7.19%	6.58%

Asset Allocation

		Market Value	Percentage
Cash and Equivalents		470,191.44	3.89%
Equity		3,670,894.03	30.37%
Fixed Income		7,946,543.68	65.74%
Accrued Income	_	19.07	<u>0.00</u> %
	Total	12,087,648.22	10 <mark>0.00</mark> %



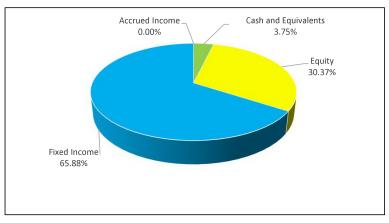
Account Manager: Kyra Clarke 3121 Michelson Dr 3rd Fl Irvine, CA 92612 949-224-7214, kyra.clarke@usbank.com

City of Pasadena PARS Section 115 Trust For the Month Ended September 30, 2020 Post Employments Benefits Trust 6746056201

		Market Value	Book Value
Beginning Balance		2,311,085.01	2,161,436.04
Activity			
Contributions Disbursements		-	-
	Total	-	
Net Investment Income			
Dividends		4,096.54	4,096.54
Interest		4.13	4.13
Other Income		-	-
Change in Accrued Income	-	(0.62)	(0.62)
Total Investment Inc	ome	4,100.05	4,100.05
Net Change in Unrealized Gain/Loss, Fee Receipts & Deliveries I	Vet	(27,035.86)	-
Realized Gain/Loss	_	1,105.23	1,105.23
Total Market Value Adjust	ment	(25,930.63)	1,105.23
Trust Fees		(501.46)	(501.46)
PARS Fee (Net of Depository Earnings)		(451.50)	(451.50)
Unreconciled Difference		-	<u> </u>
	Total	(952.96)	(952.96)
Ending Balance	_	2,288,301.47	2,165,688.36
		1 Year	Inception To Date
Investment Return (Inception-To-Date as of 9/30/2020)		7.10%	6.67%
Benchmark Return (PARS Moderately Conservative)		7.19%	6.94%

Asset Allocation

		Market Value	Percentage		
Cash and Equivalents		85,921.68	3.75%		
Equity		694,916.76	30.37%		
Fixed Income		1,507,459.52	65.88%		
Accrued Income		3.51	<u>0.00</u> %		
	Total	2,288,301.47	100.00%		



Account Manager: Kyra Clarke 3121 Michelson Dr 3rd Fl Irvine, CA 92612 949-224-7214, kyra.clarke@usbank.com