

OFFICE OF THE CITY MANAGER

Additional Information for the City Council Retreat

- A. Strategic Planning Workshop Agenda
- B. Update on the City of Pasadena Six-Month Strategic Objectives
 - C. Draft Results of 2009 Citizen Survey



OFFICE OF THE CITY MANAGER

CITY OF PASADENA CITY COUNCIL/MANAGEMENT TEAM STRATGIC PLANNING WORKSHOP Thursday, June 18, 2009

8:00 Continental Breakfast

8:30 Welcome, Purpose of the Workshop, Public Comment and Introduction of the Facilitator and Recorder – Bill Bogaard, Mayor

Role of the Facilitator, Recorder, Group and Public; Strategic Planning Elements; Agenda – Marilyn Snider, Facilitator – Snider and Associates

Introduction of the Group

City of Pasadena:

- Mission Statement
- Three-Year Goals (2009-2012)

What Are the Accomplishments of the City of Pasadena Since the January 8, 2009 Strategic Planning Workshop?

What Are the City of Pasadena's Current Internal Weaknesses/Challenges?

What Are the External Factors/Trends (e.g., economic, political, environmental, technological, social) that Will/Might impact the City of Pasadena in the Coming Year

- Positively (opportunities)?
- Negatively (threats)?

Identify Core Values (guiding principles for the City of Pasadena)

- Brainstorm Values
- By Consensus, Select 5-7 Core Values/Guiding Principles

<u>**CITY COUNCIL</u>**: Review and Revise, if Needed, the Three-Year Goals (<u>what</u> the City of Pasadena needs to accomplish)</u>

Identify Six-Month Strategic Objectives (how the goals will be addressed – by when, who will be accountable, for what specific, measurable results) for each of the Three-Year Goals

Next Steps/Follow-Up Process to Monitor Progress on the Goals and Objectives (including setting a date in six months for an update of the plan)

Summary of the Workshop and Closing Remarks

4:00 Adjourn

There will be a mid-morning and mid-afternoon break with a group lunch at 12:00. No cell phone calls/audible pagers/scheduled meetings during the retreat. <u>Please bring the latest progress on the goals and objectives (the completed grid) and your calendar</u>.

OBJECTIVES NA * SIX-MONTH STRATEGIC January 8, 2009 through June 15, 2009 PASADENA ш О CITY

THREE-YEAR GOAL: MAINTAIN FISCAL RESPONSIBILITY AND STABILITY

| WHEN | ОНМ | WHAT | ST/ | STATUS | | COMMENTS |
|---|--------------------------------------|---|----------|------------------|---------|---|
| | | | DONE TAI | ON REV TARGET | REVISED | |
| 1. At the Jan. 2009 Finance Committee meeting | City Manager and Finance Director | Present for action to the Finance Committee a proposed timeline for the budget. | × | | | February 9, 2009 |
| 2. March 1, 2009 | Finance Director and City Manager | Present to the City Council for action a plan to reduce the FY 2009 structural deficit by at least one third. | × | | | March 16, 2009 |
| 3. By the May 18, 2009 City Council meeting | City Manager and Finance Director | Submit to the City Council for consideration a proposed FY 2010 budget that significantly reduces or closes the structural deficit. | × | | | April 13, 2009 |
| 4. Dec 2009 | Finance Director | Present to the City Manager an analysis, with recommendations, of the funding mechanisms for the FPRS. | | | × | The task force created to develop solutions to this issue met on June 4 th . The task force requested |
| | | | | | | additional information regarding the history and current operations of the |
| | | | | | | FPRS to help develop strategies. The next |
| | | | | | | taskforce meeting is scheduled for July 9 th |

THREE-YEAR GOAL: IMPROVE, MAINTAIN AND ENHANCE PUBLIC FACILITIES AND INFRASTRUCTURE

| WHEN | онм | WHAT | | STATUS | | COMMENTS |
|---------------------|--|---|------|--------------|---------|---|
| | | | DONE | ON TARGET | REVISED | |
| 1. June 15, 2009 | Asst. City Manager | Review, analyze and report out to the Public Safety Committee on the City/School Staff Joint Use Facilities Plan | | × | | Staff will report on these efforts at the next Public Safety Committee Meeting. |
| | | with the goal of broadening and expanding joint use opportunities beyond recreational opportunities. | | | | |
| 2. | | Construction of the Circuit of the City | | | × | Funding for infrastructure |
| June 15, 2009 | June 15, 2009 Infrastructure Project | Council funding strategies for the citywide acquisition or | | | ; | after staff addresses the |
| | (City Manager – lead, | improvement of parks, open space, Arroyo Seco facilities, | | | | budget issues from the State |
| | RBOC G.M., Finance | including the Rose Bowl. | | | | and the FPRS. Staff does |
| | Dir., Public Works Dir.) | 1 | | | | continue to develop solutions |
| | | | | | | for funding infrastructure |
| | | | | | | issues. |

В

THREE-YEAR GOAL: INCREASE CONSERVATION AND SUSTAINABILITY

| WHEN | ОНМ | WHAT | ST | STATUS | | COMMENTS |
|---|---|--|------|--------------|---------|--|
| | | | DONE | ON TARGET | REVISED | |
| 1. At the Feb. 24, 2009 MSC meeting | Council MSC Committee (Councilmember McAustin - lead) | Determine the necessity of more frequent MSC meetings. | × | | | Discussed at MSC at the January 27 th meeting. |
| 2. At the March 24, 2009 MSC meeting | PWP General Manager | Develop and present to the Council MSC Committee for action a Water Conservation Plan. | × | | | Approved by Council at their April 13th meeting. Water Waste Prohibition and Water Waste Shortage Ordinance was approved and will take affect July 1. |
| 3. April 15, 2009 | Director of Planning and Development | Complete the 1990 baseline carbon footprint determination and provide the results to the City Council. | | | × | The draft baseline carbon footprint report has been completed. Originally intended to move forward with the General Plan, staff is now reconsidering the review process in the context of the revised General Plan schedule. |
| 4. At the May 26, 2009 MSC meeting | PWP General Manager | Present a final draft of the IRP (Integrated Resource Plan for Electric Power) to the City Council MSC Committee for action. | × | | | Adopted by City Council on March 16 th . |

υ

THREE-YEAR GOAL: IMPROVE MOBILITY AND ACCESSIBILITY THROUGHOUT THE CITY

| WHEN | ОНМ | WHAT | S | STATUS | | COMMENTS |
|---------------------|------------------------|--|------|--------------|---------|--|
| | | | DONE | ON TARGET | REVISED | |
| 1. June 15, 2009 | Dir. of Transportation | Achieve 50% completion of the Bicycle Master Plan toward | | × | | The first public meeting on the plan was held on May 10 th and a draft of the plan is |
| | | | | - | | in review by staff with public distribution set for the end of |
| | | | | | | June. |
| 2. June 15. 2009 | Dir, of Transportation | Recommend funding to the City Council for action for | × | | | Staff prepared an information item to City Council on the |
| | | increased frequency of ARFS (Area Rapid Transit System) | | | | amount of funding required to |
| | | service to the Gold Line. | | | | increase frequency |
| 3. | Dir of Transmodulation | notion of the proceeding the former of the section of | | | × | Consultant has prepared a Best Management Practice |
| Sept. Su , 2003 | | program for managing traffic speeds on major streets. | | | < | report for staff. A workshop |
| | | - | | | | will be held on June 25 th to |
| | | | | | | present this to staff. A |
| | | | | | | program will be developed |
| | | | | | | |
| | | | | | | |
| | | | | | | Utilitiately trils will be part of the Mobility element. |
| 4. | | | | | | |
| June 15, 2009 | Dir. of Planning and | Provide at least 3 public education workshops on the | | | × | The General Plan Update |
| | Development and the | Mobility and Land Use elements of the General Plan. | | | | Advisory Committee held |
| | Dir. of Transportation | | | | | their first meeting in April and |
| - | | - | | | | expressed a desire to delay |
| | | | | | | major outreach activities until |
| | | | | | | stakeholder interviews in |
| | | | | | | April, and, in concurrence |
| | | | | | | with Committee direction, will |
| | | | | | | begin meeting with |
| | | | | | | community groups in June |
| | | | | | | and will hold the first citywide |
| | | | | | | Iorum in the Fail. |

THREE-YEAR GOAL: SUPPORT AND PROMOTE THE LOCAL ECONOMY

.

| WHEN | ОНМ | WHAT | | STATUS | | COMMENTS |
|--------------------|--|--|------|--------------|---------|---|
| | | | DONE | ON TARGET | REVISED | |
| 1. May 15, 2009 | Planning and Development Director, working with a Fiberoptic Team | Complete an investigation of the city's fiberoptic assets to determine potential business and job opportunities and present to the City Council for consideration. | | × | | A draft report has been completed and will be presented to City Council in June. |

Modified on 6.17.09

| HS&R Dept.'s Career | Services Division, on | behalf of the Foothill | Workforce Investment | Board, has received a | \$825,000 grant from the | State of California to | provide employment and | job training services to | individuals laid off by Indy | Mac Bank and other | financial-related | institutions. Services | include: vocational re- | training, one-on-one job | search assistance, | computer training, | individualized career | counseling and planning, | and workshops on resume | writing and interviewing | techniques. Also, two | targeted job fairs have | been held to facilitate job | placement efforts, and | Career Services has | partnered with the State | Employment Development | Department to provide job | search and job placement | assistance to this sector | of dislocated workers. |
|---------------------|--|--|--|---|--------------------------|------------------------|------------------------|--------------------------|------------------------------|--------------------|-------------------|------------------------|-------------------------|--------------------------|--------------------|--------------------|-----------------------|--------------------------|-------------------------|--------------------------|-----------------------|-------------------------|-----------------------------|------------------------|---------------------|--------------------------|------------------------|---------------------------|--------------------------|---------------------------|------------------------|
| | × | | | | | | | | | | | | | | | | | | | | | | | | | | | | | | |
| | Coordinate a program to transition the private sector work | force laid off as a result of contraction of tinancial and | related institutions to rapidly transition to other growin | Industries and be in a pusition to accept leveral, state and other funding for this offert | | | | | | | | | | | | | | | | | | | | - | | | | | | | |
| | Dir. of Human | Services and | Kecreation, in | partnersnip with other | organizations | | | | | | | | | | | | | | | | | | | | | | | | | | |
| 2 | June 15, 2009 | | | | | | | | | | | | | | | | | | | | | | | | | | | | | | |

ГĽ

| The Inclusionary Housing Ordinance Analysis is being prepared. Housing Dept. staff presented possible ordinance modifications aimed at increasing program effectiveness to the Pasadena Housing Advisory | Ad Hoc Group on June 2, 2009 for comment. The Analysis will be agendized for review by the City Council Economic Development & Technology Committee on July 1, 2009. A recommendation will be made to City Council in September 2009. | A draft outline of the Housing Development Funding Application Intake and Selection Process has been prepared. Housing Dept. staff presented this item to the Pasadena Housing Advisory Ad Hoc Group on June 2, 2009 for comment. It will be agendized for review by the City Council Economic Development & Technology Committee on July 1, 2009. An information item may be sent to City Council in August 2009 |
|---|--|--|
| | | × |
| | | |
| | | |
| Complete an evaluation of the inclusionary housing ordinance with consideration of low, moderate and workforce housing and recommend to the City Council for action how to increase the effectiveness of the ordinance. | | Present to the City Council for action recommendations for the intake and evaluation of affordable housing projects. |
| Housing Director | | Housing Director |
| 3. June 15, 2009 | | 4. June 15, 2009 |

c



OFFICE OF THE CITY MANAGER

June 17, 2009

TO: CITY COUNCIL

FROM: JULIE A. GUTIERREZ ASSISTANT CITY MANAGER

RE: DRAFT RESULTS OF 2009 CITIZEN SURVEY

Over the years, staff has initiated citizen surveys to assist in better understanding Pasadena voter's perspective on priorities for city services and programs; potential funding initiatives; and overall satisfaction with Pasadena. Between May 31^{st} and June 3^{rd} of this year, a citizen survey was conducted by Fairbank, Maslin, Maullin & Associates as a means to gage citizen satisfaction with city services and where residents may be willing to reduce services due to budget constraints. The survey was a phone interview to 700 Pasadena voters with 100 voters in each district which is considered a statistically relevant sample size to reflect the thinking of the entire city. The margin of error for the full sample is +/- 3.7% and when a question was divided in half, the margin of error is +/- 5.2%.

Although staff received the draft results of the survey last night, it is believed that this information would be beneficial for City Council to have prior to this Thursday's retreat. This data is preliminary and further analysis will be done, but the initial results do highlight some interesting trends and preferences by Pasadena voters. Since this survey has been done by FMM&A for the past three years, staff was able to provide some trend information on repeat questions.

Below are highlights of the survey and corresponding slides:

- Overall, 93% of residents surveyed rate Pasadena as a totally excellent/pretty good place to live. This is fairly consistent with past ratings. (slide 1)
- In thinking about the next five years, 33% said that Pasadena will be totally better. Another 43% believe it will stay the same which is actually a positive statement given that they are not seeing Pasadena as getting worse. (slide 2)
- Regarding the most serious issues facing Pasadena that residents would like to see city government do something about stayed relatively

consistent compared to last year. This was an open-ended question for the resident. Crime and education continue to be the top two issues. Also rounding up the top serious issues are increased development; business development/economy; housing costs/affordable housing; and cost of living. An interesting outcome is that traffic congestion is seen as less of an issue than in prior years. This trend is seen again when similar questions were asked in the survey. **(slide 3)**

- Another question also focused on serious issues in Pasadena, this time we provided the issues and asked the resident to give their opinion if they consider it a serious problem or not. The number one issue for the past two years was the amount of money available for our neighborhood schools. This is interesting to note given that Measure TT just recently passed which provided funding for capital improvements. It is also under this question that we see a decrease of traffic congestion on local freeways as a serious problem. (slides 4 8)
- In an effort to understand where residents believe the economy is headed about a year from now, we asked where they thought their personal finances or the economy would be. A total of 39% said their personal financial situation would be better and 52% said that the economy would be better. This is quite a positive response given all the attention to the State's budget problems and the continuance of high unemployment rates. (slide 9)
- When asked about main categories which they believe should have the highest priority for funding, public safety was number one at 46%. This was followed by 27% for after-school youth programs and 9% for street maintenance and road repair. A total of 45% said other, all, none, or do not know. (slide 10)
- The residents were asked through a slightly different question that due to budget deficit, some of the following services may need to be cut back. The goal was to weigh the willingness of the residents to accept funding reductions in specific service areas. Residents strongly supported not reducing special police operations such as gang and drug-related prevention and enforcement programs; after school programs for children and youth; community policing; and disaster preparedness. Interestingly the intensity for making cuts in traffic enforcement and safety decreased from 70% in 2007 who said no cuts to only 52% saying no cuts to this program. (slides 11 13)
- The top three responses to the most important thing residents would like to see the City do to improve city services for people who live and/or work in Pasadena are more police protection/patrol/public safety; improve traffic/speed limits; and improve education/schools/funding. What was equally important about the responses to this question is that 38% said nothing/don't know/no answer which can be interpreted that residents are so pleased with living in Pasadena that they did not suggest changes. (slide 14)

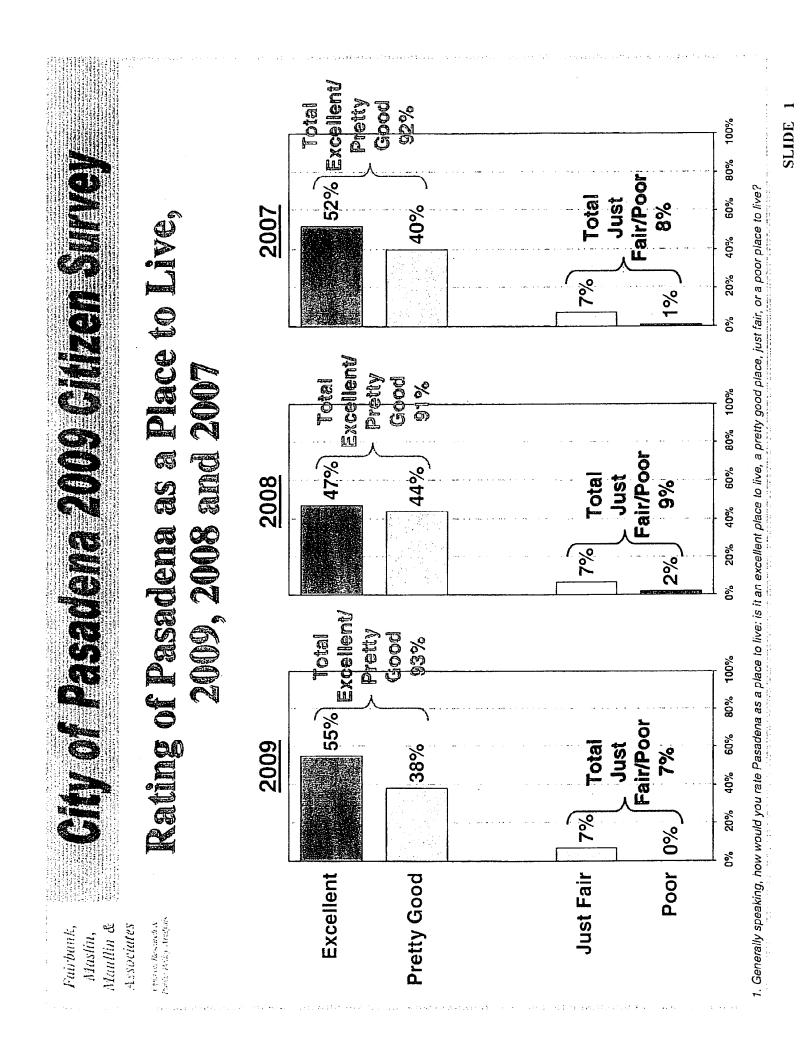
í

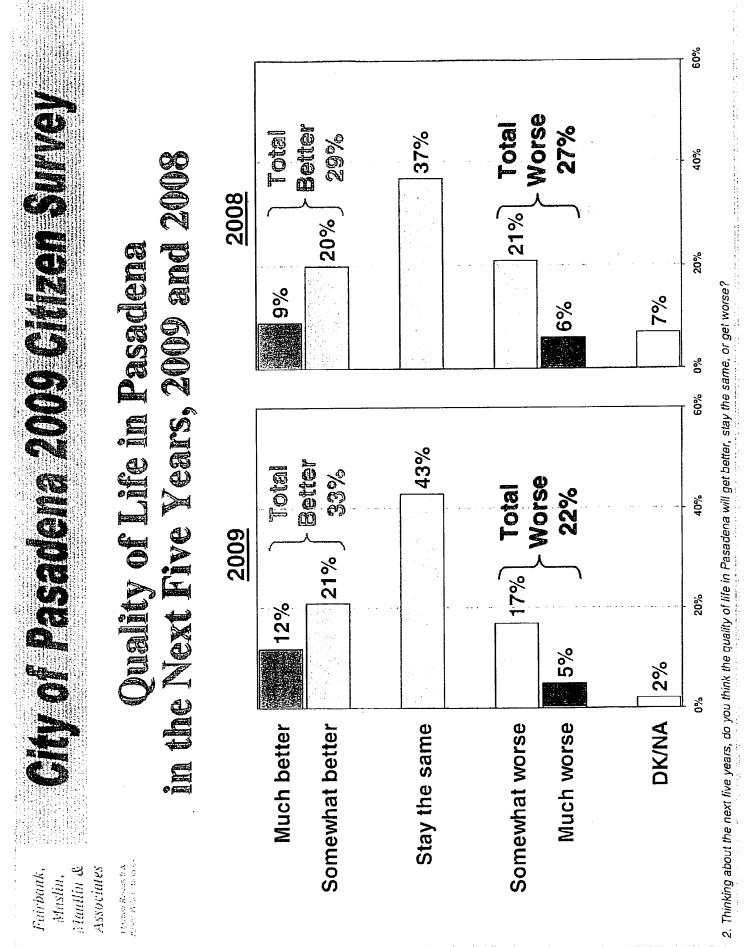
Draft Results of 2009 Citizen Survey June 17, 2009

- A question was asked to get the awareness that residents have regarding current issues. Over 90% of those surveyed are aware of the state's budget problems and that there could be impacts to the city. Over 70% of the residents knew that the city plans on raising water rates and over 80% know that there is a water shortage. (slides 15-17)
- Residents were also asked specifically about job rating of various departments and services. The Pasadena Fire Department continues to lead in this category. One interesting note is that Pasadena City Government overall should a noticeable improvement. One may conclude that there is satisfaction with the direction Pasadena is moving forward in addressing the difficult issues such as the budget deficit, rate increases, and funding of major projects. (slides 18 & 19)

Respectfully submitted

JULIE A. GUTIERREZ Assistant City Manager





SUADE

2

Mandin & Associates Fairbank, Maslin,

CONTRACTORY AND A CONTRACT AND A CON

Residents Would Like To See City Government Most Serious Issues Facing Pasadena That Do Something About, 2009 and 2008 Sift of Pasadena 2009 (

Ranked By 2009; Including Top 2% Responses; Open-ended; Grouped Responses)

| Open Ended Responses | 2005 | 2008 |
|---|------|------|
| Crime | 13% | 12% |
| Education/public schools | 10% | 14% |
| Increased development | 8% | 6% |
| Business development/economy | 7% | 5% |
| Housing costs/affordable housing | 6% | 6% |
| Cost of living | 6% | 8% |
| Gangs/violence | 5% | 5% |
| Growth and development (no mention of population) | 4% | 5% |
| Jobs/unemployment | 3% | 1% |
| Blight/Code enforcement | 3% | 2% |
| Traffic congestion | 2% | 5% |
| Taxes | 2% | 2% |
| Street/Road maintenance | 2% | 1% |
| Speeding/unsafe traffic conditions | 2% | %0 |
| Parking/lack of parking | 2% | 2% |
| Housing – repair or condition | 2% | 2% |
| Air pollution/Smog | 2% | 2% |

4. What do you think is the most serious issue facing the residents of Pasadena that you would like to see City government do something about?

ŝ SLIDE

100% 12% 13% 5% 24 9/S 16% 5. I'd like to read you a brief list of issues facing Pasadena that have been mentioned by local residents. Please tell me whether you consider each to be an extremely 30% Ext./Very Ser. 12% 14% 19% 80% 26% 22% 21% 17% 26% 21% 14% 58% 26% 26% Sitt of Pasadena 2009 Ghizen Su 60% Serious Issues in City of Pasadena 40% serious problem, a very serious problem, a somewhat serious problem, or not too serious a problem in Pasadena. Split Sample (Ranked by 2009 Extremely/Very Serious Problem) 68% **29% 29%** 57% 59% 58% 55% 54% 43% 47% 48% 20% %0 2009 2008 2009 2009 2008 2007 2008 2009 2007 2007 Increased growth and development < 2008 Gang violence < Traffic congestion on local freeways neighborhood schools The amount of money available for our (Reserve Konneller) Krifte Polisje (Ledesise Mauttin & Associates Fairbank, afaslin,

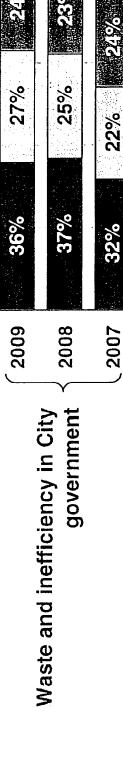
SUNDE 4

%001 11% 製10% 10% 7% 4 12% **MLV:** 14% 5. I'd like to read you a brief list of issues facing Pasadena that have been mentioned by local residents. Please tell me whether you consider each to be an extremely 🏾 Ext./Very Ser. 🗆 S.W. Ser. 📾 Not Too Ser. 🗆 DK/NA 15% 20% 80% 28% 32% 24% 31% 21% 29% 26% 26% 60% 24% 28% 40% 42% 49% 49% 45% 45% 49% 45% 46% 44% 20% 24% Continued 2009 2008 2009 2008 2009 2008 2008 2007 2009 2007 The condition of the local economy The number of homeless Drug dealing and related crimes rivers, and creeks that flow into the drains that contaminates the lakes, Runoff of toxic chemicals from storm ocean and onto County beaches Aprilea Recentral Inde, Peters, Hadree Fairbank, Maullin & Associates Mastin,

in SLIDE

serious problem, a very serious problem, a somewhat serious problem, or not too serious a problem in Pasadena. Split Sample

| e driving 38% 32% 32% | Speeding and unsafe driving | | |
|---|--------------------------------------|--|---------------------------------------|
| /ing jobs 41% 25% 1 | The availability of good paying jobs | | |
| 2007 | | | •. |
| 48% | Crime in general | | |
| 24% | | | |
| ■ Ext./Very Ser. 🗆 S.W. Ser. 📾 Not Too Ser. 🗆 DK/NA | | | .» |
| Continued | | t lythou Rocard A Refer Policy Andres | |
| | | Associates | · · · · · · · · · · · · · · · · · · · |
| Pasadena 2000 Gilizen Survey | | Eairbunk, Maslin, Mantin & | |



I'd like to read you a brief list of issues facing Pasadena that have been mentioned by local residents. Please tell me whether you consider each to be an extremely serious problem, a very serious problem, a somewhat serious problem, or not too serious a problem in Pasadena. Split Sample

13%

15%

12%

SUIDE.

100%

80%

60%

40%

20%

%0

22%

5

Pasadena 20 Associates Fairbank. Manthin & Masiin,

Continued

11% 11% 6% 2% %6 6116 ■ Ext./Very Ser. □ S.W. Ser. ☑ Not Too Ser. □ DK/NA 19% 28% 29% 33% 32% 27% 22% 31% 22% 40% **68%** 40% 34% 33% 36% 20% 34% 32% 31% 28% % -2009 2009 2008 2009 2007 2008 2009 2008 2008 The amount you pay in local property taxes taxes Traffic congestion on local streets Traffic safety on local streets The amount you have to pay in City a than in Record A. Derice R.A. - Andree

1 SLIDE

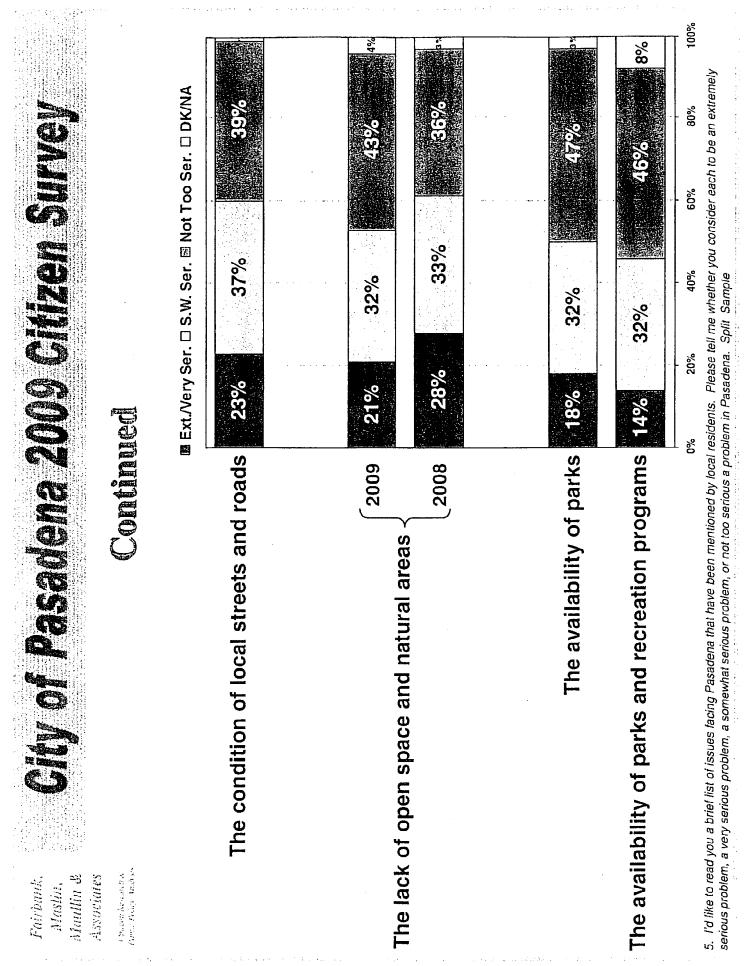
100%

80%

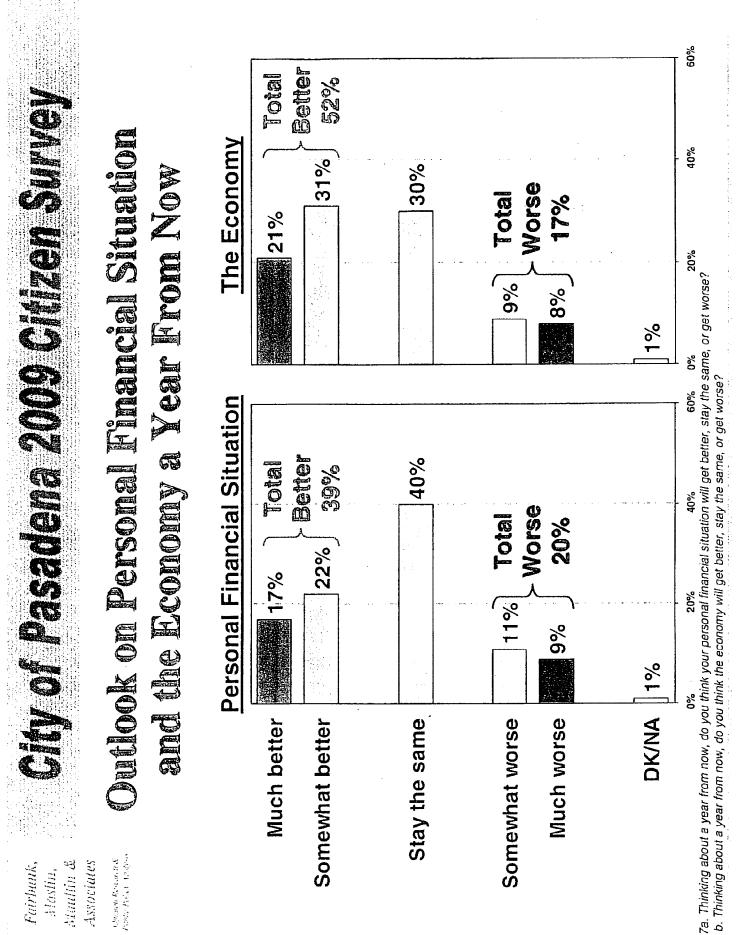
60%

5. I'd like to read you a brief list of issues facing Pasadena that have been mentioned by local residents. Please tell me whether you consider each to be an extremely

serious problem, a very serious problem, a somewhat serious problem, or not too serious a problem in Pasadena. Split Sample

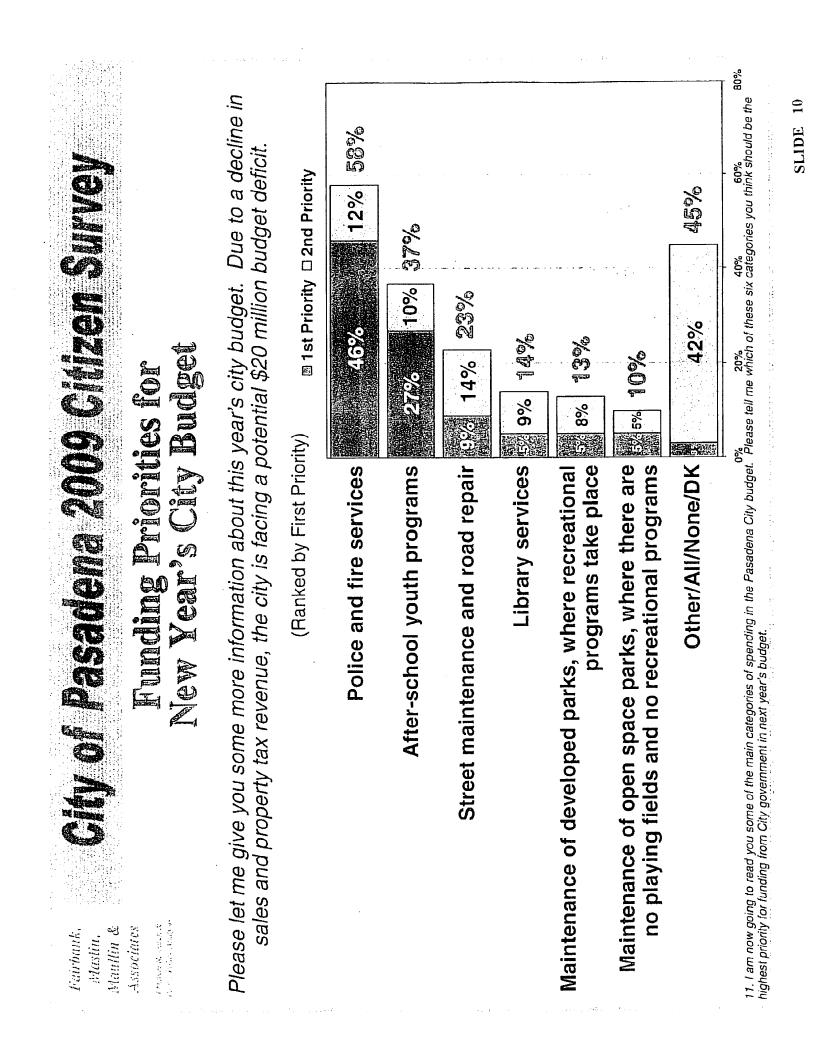


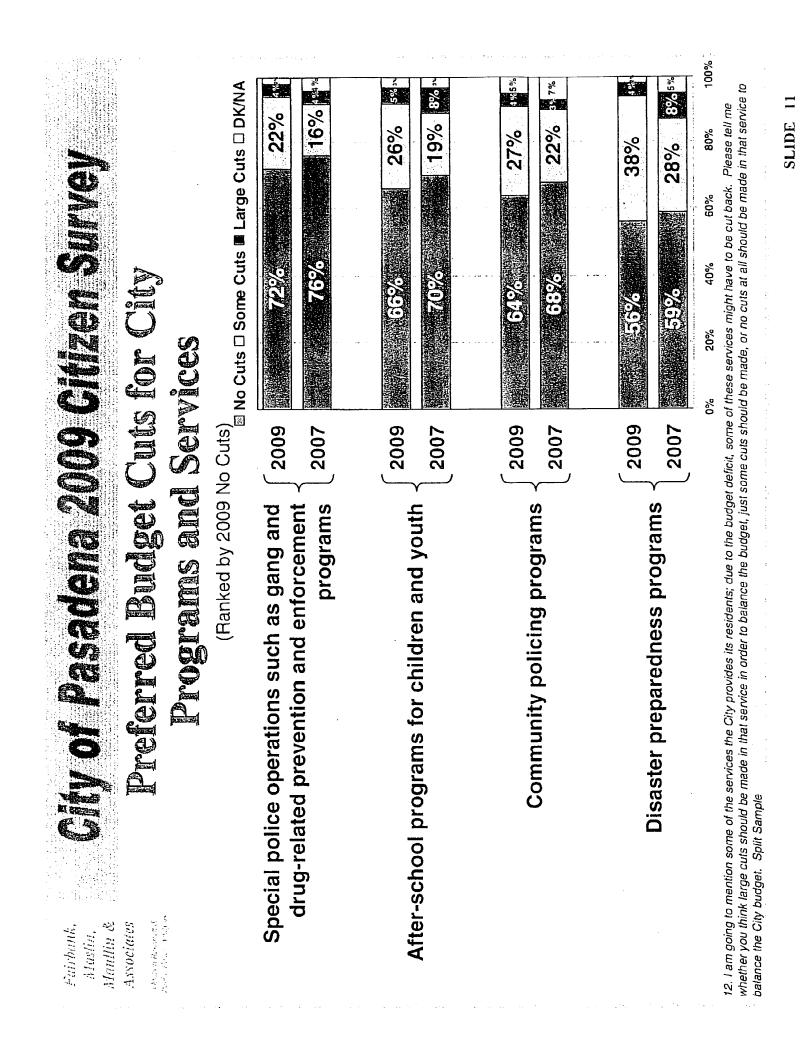
00 SLIDE

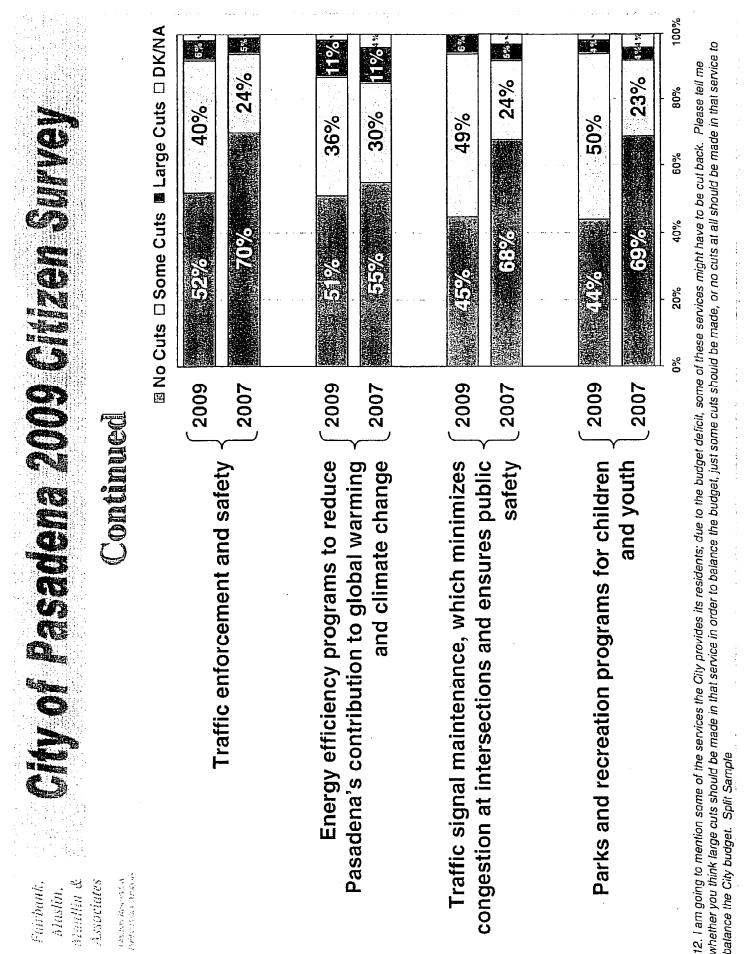


5

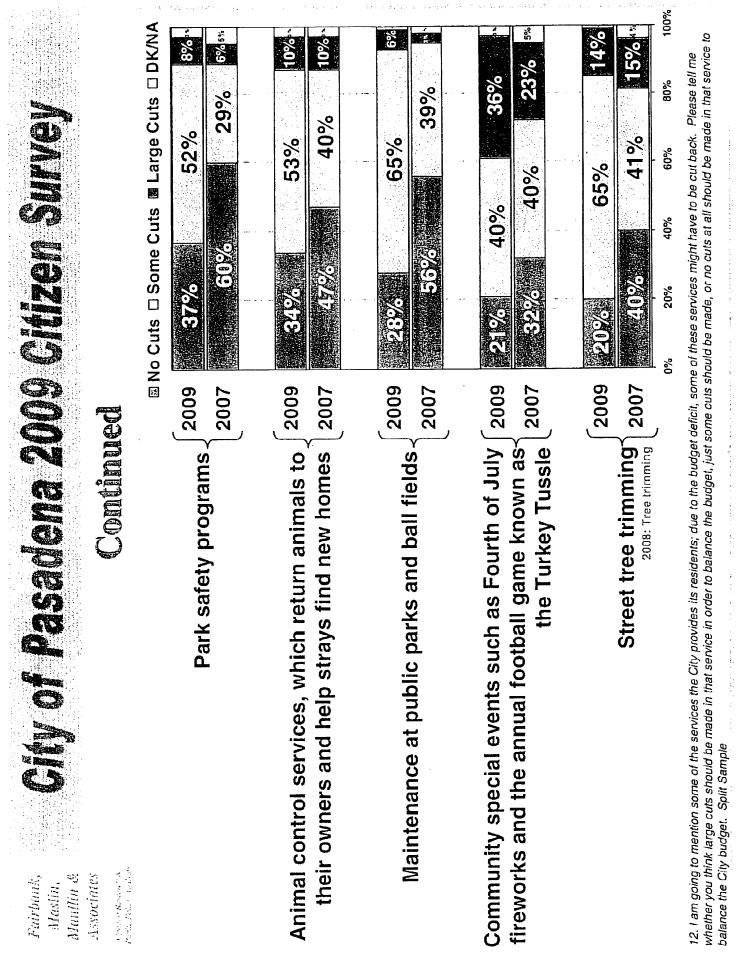
SLIDE







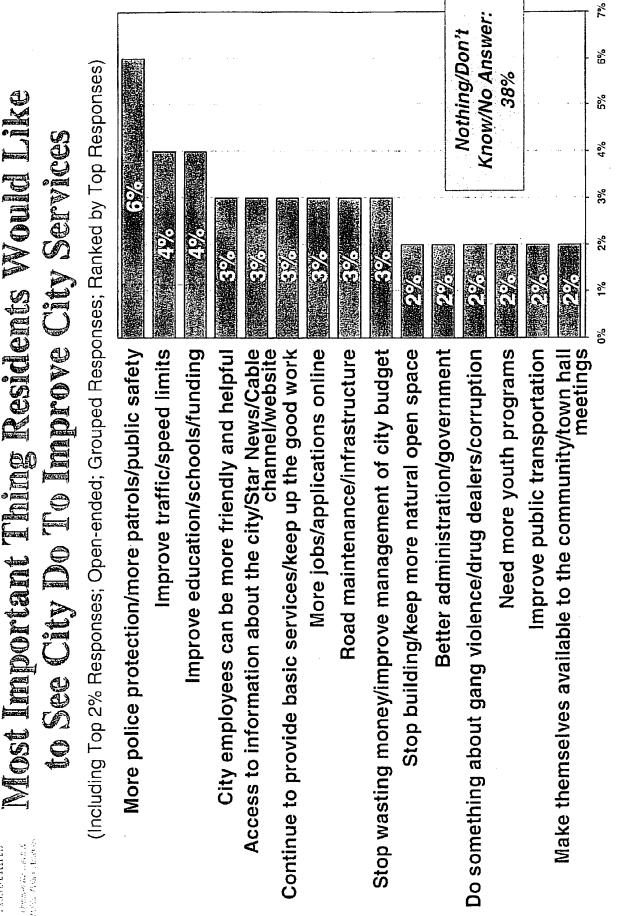
SUIDE 12



SLIDE 13


| Ē |
|----------|
| |
| Q |
| |
| |
| \Box |
| |
| S |
| U |
| |
| |
| |
| |
| |
| |
| |
| |
| |
| |
| |
| |
| |
| |
| |
| |
| |
| |
| |
| |
| |
| |
| |
| |


16. In your opinion, what is the most important thing the City of Pasadena can do to improve city services for the people who live and/or work in Pasadena?



City of Pasadena 2009 Citizen Surve


Fairbank, Mastin, Mathin & Associates 4





SLIDE

16



SLIDE 17

